

GEORGIA TECH BASKETBALL 2023-24

ACC Champions 1985, 1990, 1993, 2021 · Final Four 1990, 2004 · 17 NCAA Tournament appearances

2023-24 Schedule/Results

Date	Opponent	TV	Time
<u>N1</u>	CLARK ATLANTA (e	xh) -	W, 91-75
N6	GEORGIA SOUTHER	RN ACCNX	W, 84-62
N9	HOWARD	ACCNX	W, 88-85
N14	UMASS LOWELL	ACCNX	7:30 p.m.
N22	at Cincinnati	ESPN+	7 p.m.
N28	MISSISSIPPI STATE	* ACC Network	7 p.m.
D2	DUKE	The CW	2:15 p.m.
D5	at Georgia	SEC Network	7:30 p.m.
D9	ALABAMA A&M	ACC Network	4 p.m.
D16	vs. Penn State+	B1G Network	12 p.m.
D21	vs. Massachusetts#	ESPN2	9 p.m.
D22	vs. Portland or Hawa	ai'i# ESPN2	11 p.m./1 a.m.
D24	Diamond Head Classic	(3rd rd)# tba	tba
J3	at Florida State	ACC Network	7 p.m.
J6	BOSTON COLLEGE	ESPN2/U	4 p.m.
J9	NOTRE DAME	ESPN/2/U	9 p.m.
J13	at Duke	ACC Network	5 p.m.
J16	at Clemson	ACC Network	9 p.m.
J20	VIRGINIA	ACC Network	6 p.m.
J23	PITTSBURGH	ESPN/2/U	7 p.m.
J27	at Virginia Tech	ACC Network	5 p.m.
J30	NORTH CAROLINA	ESPN/2/U	7 p.m.
F3	at NC State	The CW	5:30 p.m.
F6	WAKE FOREST	ESPN/2/U	7 p.m.
F10	at Louisville	ACC Network	6:30 p.m.
F14	at Notre Dame	ACC Network	7 p.m.
F17	SYRACUSE	The CW	5:30 p.m.
F21	CLEMSON	ACC Network	7 p.m.
F24	at Miami	ACC Network	4 p.m.
M2	FLORIDA STATE	ESPN2/U	12 p.m.
M5	at Wake Forest	ACC Network	9 p.m.
M9	at Virginia	ACC Network	8 p.m.
M12-16	6 ACC Tournament (Was		

*ACC/SEC Challenge; +Holiday Festival (Madison Square Garden, New York, N.Y.); #Diamond Head Classic (Honolulu, Hawai'i); %ACC Tournament (Washington, D.C.)

All times Eastern; home games in ALL CAPS

RADIO: Georgia Tech Sports Network by Legends Sports

Announcers	Andy	Demetra, Randy Waters
Engineer		Miller Pope
Network statio	n in Atlanta	680 AM / 93.7 FM
Satellite Radio	SiriusXM	app, SiriusXM channel 388
Online	GT Gameday	App, Ramblinwreck.com
Tuneln		buzz.gt/LiveTuneIn

Television	ACC Network Extra
Announcers	Wiley Ballard, Jon Babul

COMMUNICATIONS

GTMBB	contact	Mike Stamus
Phone	404-894-5445 (ofc)	, 404-218-9723 (cell)
E-mail	mstamus	@athletics.gatech.edu

SOCIAL MEDIA: #StingEm

Official Twitter	@GTMBB
Facebook	gtmensbasketball
Instagram	gtmensbasketball

GEORGIA TECH (2-0, 0-0 ACC) vs. **UMASS LOWELL** (2-0, 0-0 America East) **Game 3 • November 14, 2023 • 7:30 p.m. EST**

Tech Concludes Homestand vs. UMass Lowell

Looking to start a season with three straight wins for the second straight year, Georgia Tech plays host to UMass Lowell in a 7:30 p.m. tip Tuesday night at McCamish Pavilion.

Tech entertains the River Hawks to close out a threegame homestand to open its first season under new head coach Damon Stoudamire. The Yellow Jackets opened the campaign with an 84-62 victory over Georgia Southern on Nov. 6, then rallied past Howard, 88-85, last Thursday.

Winners of 26 games a year ago, UMass Lowell has opened its 2023-24 season defeating Rivier and Dartmouth by an average of 39 points. The River Hawks are in Atlanta for the second game in a stretch of six consecutive road games.

Tuesday's game will be streamed live on ACC Network Extra and ESPN+, and is also available on the ESPN app. Radio coverage is on the Georgia Tech Sports Network by Legends Sports and flagship station 680 the Fan (680 AM/93.7 FM). The Tech broadcast is also available on the SiriusXM app and SiriusXM channel 388.

The Tip-Off

- Georgia Tech started last season with three straight wins, but the Yellow Jackets have been 3-0 only once in the last seven seasons.
 - Tech has its first three games of the 2023-24 season

EVENT INFORMATION	
Venue/Site	McCamish Pavilion, Atlanta, Ga.
Tech vs. UMass Lowell	first meeting
vs. UML at home	first meeting
Last meeting	first meeting

GEORGIA TECH YELLOW JACKETS Rankings (AP/coaches/KenPom/NET) nr | nr | 116 | na Record breakdown 2-0 home | 0-0 road | 0-0 neutral Head coach Damon Stoudamire (Arizona, 1995) Career record/at GT 73-77 (6th yr) | 2-0 (1st yr) Stoudamire vs. UMass Lowell 0-0

UMASS LOWELL RIVER HAWKS

Rankings (AP/coaches/KenPom/NET) nr | nr | 139 | na

 Record breakdown
 1-0 home | 1-0 road | 0-0 neutral

 Head coach
 Pat Duquette (Williams College, 1993)

 Career record/at UML
 138-163 (11th yr) | 138-163 (11th yr)

 Duquette vs. Georgia Tech
 0-0

K	US	IEK AI-A-GLA	NUE (#II	ndicate	es last	game	starters)
•	A	Amaree Abram#	G	6-4	190	So	Port Arth

Dallan "Deebo" Coleman..... G......6-6......218.....So...... Memphis, Tenn........12.0 ppg.....2.0 rpg > Tech's No. 4 scorer in 2022-23; 8-12 FG, 4-7 3pt FG in two games this season



Took Toom C	Notice:		
Tech Team S			
Category	2023-24	ACC	NCAA
Scoring offense	86.0	6	100
Scoring defense	73.5	12	229
Scoring margin	+12.5	9	154
Field goal pct.	.445	14	194
Effective FG pct.	.507	14	194
Field goal pct. def.	.453	12	256
3-pt FG pct.	.362	7	115
3-pt FG per game	8.5	7	125
3-pt FG att. per game	23.5	8	162
3-pt FG pct. def.	.279	6	114
3-pt FG allowed	6.0	-	-
Free throw pct.	.611	13	274
FT made per game	16.5	7	106
FT attempts per game	27.0	3	57
Rebounds per game	40.0	6	149
Rebound margin	+5.0	6	155
O-Reb per game	18.5	1	22
D-Reb per game	21.5	15	309
Assists per game	14.5	10	145
Assist/TO ratio	1.45	8	96
Turnover margin	+6.0	3	57
Turnovers per game	10.0	5	58
Turnovers forced per ga	me 16.0	3	85
Blocks per game	3.5	11	164
Steals per game	8.0	7	128
Fouls per game	17.5	11	169
Bench points per game	24.0	6	183
Fast break points per ga	me 11.5	7	161
Rankings through games of Nov	. 10		

Games Started/Finished

Player	2023-24	Career	Conf.	*Finished
Amaree Abram	2	24	-	-
Tyzhaun Claude	2	49	-	-
Deebo Coleman	-	36	26	2
Ebenezer Dowour	na -	-	-	-
Tafara Gapare	2	2	-	-
Miles Kelly	29	30	23	2
Baye Ndongo	-	-	-	-
Kowacie Reeves	2	19	-	2
Ibrahima Sacko, J	lr	-	-	2
Ibrahim Souare	-	-	-	-
Kyle Sturdivant	-	49	35	2
Lance Terry	-	58	32	-
Includes starts at previous school and in conference tournaments				
Games finished include	s only 2023-2	24 season		

Non-Conference Breakdown

Team	Conf.	Record	Conf.	KP	NET
Alabama A&M	SWAC	15-18	10-8	312	320
Cincinnati	Big 12	23-13	11-7	50	63
Georgia	SEC	16-16	6-12	154	157
Georgia Southern	Sun Belt	17-16	9-9	209	207
Howard	MEAC	22-13	11-3	218	213
Massachusetts	A-10	15-16	6-12	212	203
UMass Lowell	Am. East	26-8	11-5	134	118
Mississippi State	SEC	21-13	8-10	53	53
Penn State	Big Ten	23-14	10-10	36	41
Hawaii*	Big West	21-11	13-8	130	131
Portland*	WCC	12-19	6-12	157	168
GT strength of s	chedule ra	ınk			
GT NC strength	of schedul	e rank			
vs. Quad 1: 0-0 vs. Quad 2: 0-0					
vs. Quad 3: 0-0	vs. Quad 3: 0-0 vs. Quad 4: 0-0				
KP - KenPom.com, NET - NCAA NET rankings (2022-23)					

*Possible 2nd DHC oppponent

in the friendly confines of McCamish Pavilion, where the Yellow Jackets are 125-68 in 11-plus seasons. Tech's first road trip comes Nov. 22 at Cincinnati.

- UMass Lowell is one of five guaranteed non-conference opponents for Tech that won 20 or more games in the 2022-23 season, including four that played in the post-season. Mississippi State (21-13), Penn State (23-14) and Howard (22-13) all played in the NCAA Tournament last season, while Cincinnati (23-13), a new member of the Big 12, reached the quarterfinals of the NIT. UMass Lowell (26-8) finished second in the America East Conference. The Yellow Jackets potentially could play two more 20-win teams in the Diamond Head Classic, with a possible game against Hawai'i (21-11) in the second round and TCU (22-13) in the final round.
- Tech has played its first two games without two plyers expected to be significant contributors this season, senior guard Lance Terry who averaged 10.1 points per game a year ago, and 6-9 freshman forward Baye Ndongo, a four-star prospect from Putnam Science Academy in Connecticut.
- Tech's four returning scholarship players Miles Kelly,
 Lance Terry, Dallan "Deebo" Coleman and Kyle Sturdivant
 accounted for 59.4 percent of the Yellow Jackets' points and
 56.5 percent of the minutes during the 2022-23 season. They collectively shot 35.6 percent from three-point range.
- Tech has a total of nine scholarship newcomers on its roster, five transfers who were judged the 17th best transfer class in the country by 247Sports, and four freshmen.
- Tech's five transfers combined to average 37 points and 17.2 rebounds per game last season at their previous schools. They have combined to play in 263 games in their careers, and have made 116 starts.
- Miles Kelly is looking to become the first Tech player to open a season scoring 20 or more points in three straight games since Moses Wright in 2020-21. He also is looking to start a season with 25 or more points in three straight games since Dennis Scott in 1989-90.
- Kyle Sturdivant, a transfer himself from USC prior to the 2020-21 season, is the elder statesman on the Tech roster, beginning his fourth season. He is the lone player remaining from Tech's 2021 ACC Championship team and has played 91 games (49 starts) in a Tech uniform.
- Tech's only starter lost from last year's team is 6-7 center Ja'von Franklin, now playing professionally in Serbia.

Series vs. UMass Lowell

- Georgia Tech and UMass Lowell are meeting for the first time.
- The River Hawks are just the third team from the current America East Conference Tech has ever met. The Yellow Jackets faced Maine in 1971 and Albany in 2010, both Tech victories.

Stoudamire Begins New Chapter for Tech

Damon Stoudamire, well-known throughout the basketball world for his success as a player and coach at the collegiate and professional levels, was named the 15th head coach in Georgia Tech men's basketball history on March 13.

Stoudamire comes to Georgia Tech after most recently serving as an assistant coach of the Boston Celtics, who currently sit atop the NBA's Atlantic Division standings. He was with the Celtics for nearly two seasons (2021-22 and 2022-23), after a successful five-season stint as the head coach at Pacific (2016-21). At Pacific, he was named West Coast Conference Coach of the Year in 2020 after leading the Tigers to a 23-10 record in 2019-20, good for the program's best winning percentage (.697) in 15 years, and a third-place finish in the powerful WCC (behind only national powers Gonzaga and St. Mary's). He also was named the recipient of the Ben Jobe Award, given to the nation's top minority head coach.

Stoudamire established himself as one of his generation's premier players when he was a three-time all-conference performer, the 1995 Pac 10 co-Player of the Year and a

Tech Head Co	aches in	First Year
Coach	Season	Record (Conf)
John Chapman	1905-06	2-1
John Heisman	1908-09	1-6
William Alexander	1919-20	7-10
Joe Bean	1920-21	4-10
Harold Hansen	1924-25	4-12
Roy Mundorff	1926-27	17-10
Dwight Keith	1943-44	14-4 (3-1)
Roy McArthur	1946-47	12-11 (6-6)
John "Whack" Hyder	1951-52	7-15 (5-13)
Dwane Morrison	1973-74	5-21
Bobby Cremins	1981-82	10-16 (3-11)
Paul Hewitt	2000-01	17-13 (8-8)*
Brian Gregory	2011-12	11-20 (4-12)
Josh Pastner	2016-17	21-16 (8-10)#
Damon Stoudamire	2023-24	2-0
*NCAA Tournament		
#On-court record (22	wins, 1 loss i	vacated by NCAA

Series vs. UMass Lowell (0-0)

Home: 0-0, Away: 0-0, Neutral: 0-0

first meeting

Committee on Infractions)

Georgia Tech Quick Facts

Official Name: Georgia Institute of Technology Location: Atlanta, Ga.

Enrollment: 45,295 Founded: 1885

Colors: Old Gold and White Nickname: Yellow Jackets, Ramblin' Wreck

Mascot: Buzz (Yellow Jacket)

Fight Songs: Ramblin' Wreck, White and Gold

Conference: Atlantic Coast (ACC)

Home Arena: McCamish Pavilion (capacity 8.600)

President: Dr. Angel Cabrera Director of Athletics: J Batt

Faculty Rep. for Athletics: Dr. Jenna Jordan

Head Coach: Damon Stoudamire (Arizona, 1995)

Record at Tech: 2-0 (1st season) Overall: 73-77 (6th season) ACC Regular Season: 0-0

ACC Tournament: 0-0 NCAA Tournament: 0-0

Associate Head Coach: Karl Hobbs (Connecticut, 1984), 1st season Assistant Coach: Terry Parker, Jr. (Louisiana Tech, 2006), 1st season

Assistant Coach: Pershin Williams (North Florida, 2005), 1st season Assistant Coach: Nate Babcock (Wisconsin-Fau Claire, 2009), 1st

Assistant Coach: Bonzi Wells (Ball State, 1998), 1st season

Director of Player Personnel: Matt Holt (Northeastern, 2011), 1st

Director of Scouting: Hayden Sheridan (Arizona, 2016), 6th season Associate Director of Player Personnel: B.J. Elder (Georgia Tech, 2014). 5th season

Director of Operations: Tyler Benson (St. Bonaventure, 2009), 8th

Assistant Director of Operations: Taylor Ann Hendricks (Iowa State, 2020), 2nd season

Associate Director of Sports Medicine: Richard Stewart (Salisbury, 2005), 17th season

Director of Strength and Conditioning: Justin Landry (Cal State East

Recruiting and Operations Coordinator: Jake Alburtus (Western

Basketball History

109th season: 1st game, Feb. 17, 1906 vs. Auburn

All-time Record: 1,439-1,305 !

Winning/Losing/.500 Seasons: 55 / 49 / 4

NCAA Appearances (17): 23-17 record

1960, 1985, 1986, 1987, 1988, 1989, 1990, 1991, 1992, 1993, 1996, 2001, 2004, 2005, 2007, 2010, 2021

Final Fours (2): 1990, 2004

NIT Appearances (8): 10-8 record 1970, 1971, 1984, 1994, 1998, 1999, 2003, 2016

ACC Championships (4): 1985, 1990, 1993, 2021

ACC Regular-Season Titles (2): 1985 (tie), 1996

ACC Regular-Season Record (44th season): 287-420!

ACC Tournament Record: 29-39

SEC Championships (1): 1938

SEC Regular-Season Titles (1): 1937

SEC Regular-Season Record (1932-64): 201-207

Metro Conference Regular-Season Record (1975-78): 9-10

Metro Conference Tournament Record: 4-3

Record at McCamish Pavilion: 125-68! (11th season)

Record at Alexander Memorial Coliseum:

556-194 (55 seasons, 1956-2011

Record at State Farm Arena: 8-12 Record at Gas South Arena: 4-1

Record at Georgia Dome: 9-5

All-Time Head Coaches: 14

ACC Head Coaches: 5

All-America Selections: 14 (12 players)

Consensus All-Americans: 2 First-Team All-Americans: 5

National Players of the Year: 1

All-ACC Selections: 57 times (34 players)

ACC Players of the Year: 2

ACC Rookies of the Year: 1

ACC Coaches of the Year: 5 (3 coaches)

ACC Tournament MVPs: 4 ACC All-Freshman Team: 15

! On-court record (Georgia Tech had 22 wins and one loss during the 2016-17 and 2017-18 seasons vacated by the NCAA's Committee on Infractions.)

consensus first-team All-American at Arizona, where he played for four seasons from 1991-95. After helping lead the Wildcats to the Final Four as a junior in 1994, he capped his collegiate career by averaging 22.8 points per game, en route to the co-conference Player of the Year and consensus first-team All-America recognition in 1995. He was a finalist for 1995 Wooden Award (National Player of the Year).

At the conclusion of his Arizona career, Stoudamire was the Wildcats' all-time leader in 3-pointers made (272) and ranked second in points (1,849) and fourth in assists (663). He was the only player in Arizona history with two 40-point games.

His amateur career also included helping lead the United States to the gold medal in the 1993 World University Games (where he led the team in assists and steals despite being the youngest player on the roster) and the bronze at the 1994 Goodwill Games.

Jackets At-A-Glance

Georgia Tech returns four scholarship players from its 2022-23 team, each of who started the final 10 games of the season, which included seven victories. All of them are perimeter players and were four of the top five scorers from that team -6-6 junior Miles Kelly (14.4 ppg), 6-2 senior Lance Terry (10.1 ppg), 6-6 junior Deebo Coleman (9.7 ppg) and 6-3 senior Kyle Sturdivant (9.5 ppg).

They form the nucleus of a squad to which head coach Damon Stoudamire has added fa five-player transfer class ranked No. 17 in the nation by 247Sports, and four scholarship freshmen.

Five of the newcomers are guards and wings, including 6-4 sophomore Amaree Abram (8.0 ppg at Ole Miss), 6-9 sophomore Tafara Gapare (3.4 ppg at Massachusetts), 6-3 freshman Naithan George (Toronto, Canada), 6-7 junior Kowacie Reeves (8.5 ppg at Florida) and 6-6 freshman Ibrahima Sacko (Conakry, Guinea). The Jackets lost just one guard who played significant minutes (Deivon Smith transferred

Stoudamire totally rebuilt the frontcourt, which lost undersized, but productive 6-7 center Ja'von Franklin, by signing 6-7 graduate senior Tyzhaun Claude (15.4 ppg, 8.6 rpg at Western Carolina) and 6-11 Ebenezer Dowuona (1.7 ppg, 1.9 rpg at NC State) out of the transfer portal and adding a pair of freshmen in 6-9 Baye Ndongo (Mboro, Senegal) and 6-9 Ibrahim Souare (Conakry, Guinea).

General Storylines

- 109th season Georgia Tech is playing its 109th season of basketball in 2023-24, having compiled an all-time on-court record of 1,439-1,305 (22 wins and one loss from the 2016-17 and 2017-18 seasons were vacated by the NCAA Committee on Infractions).
- \bullet Tech in the ACC Tech will play its 45th season as a member of the Atlantic Coast Conference, having won the conference championship in 1985, 1990, 1993 and 2021. Prior to that, Tech competed in the Metro Conference for three seasons from 1975-78, was an independent from 1964-75, and was a member of the Southeastern Conference for 32 years from 1932-64, winning one title in 1938.
- Tech has been projected to finish 13th in the ACC standings this season by a vote of the conference's official media panel, the same position ihn which it finished last season after being projected to finish last. Tech has finished ahead of its media projection six of the last season seasons.

Team Trends

- Tech has opened the season scoring 80 points or more in consecutive games for the first time since 2008-09. Tech has opened a season with 80 points in three straight games in
- Tech has opened the season scoring 80 points or more in consecutive games for the first time since 2008-09. Tech

Just Georgia Tech, please...

The Georgia Institute of Technology is the official title, but Georgia Tech will work fine, or just Tech (unless you're in Virginia or Texas). We would appreciate it if you would use our name in those ways. Georgia Tech University is incorrect. Thank you.

Georgia Tech By the Numbers

1	SEC Championships
1	NCAA Post-Graduate Scholar
1	Naismith Award winner
2	Final Four appearances
2	ACC regular-season titles
2	ACC Players of the Year
2	National Freshmen of the Year
3	Years a Member of the Metro Conference
4	ACC Championships
1 1 2 2 2 2 3 4 5 6 6 7 8	First-team All-America players
6	Jersey numbers retired
6	Academic All-Americans
7	NCAA Sweet 16 appearances
8	Wins over teams ranked No. 1
8	NBA lottery picks
12	ACC Rookie of the Year honorees
14	Head coaches in program history
17	NCAA Tournament berths
19	NBA first-round draft picks
25	Total postseason berths (NCAA and NIT)
32	Years a Member of the SEC
43	Years a Member of the ACC
47	Players taken in the NBA Draft
51	Players selected All-ACC
228	Weeks ranked in either AP or Coaches Poll

last opened a season with 80 points in three straight games in 2006-07

- Ten players saw action in the Yellow Jackets' second game against Howard, nine in the opener against Georgia
- · Tech has played its first two games without senior guard Lance Terry and freshman forward Baye Ndongo, out with injuries. Both are expected to be significant contributors to the Jackets this season.
- · Only 18 of Tech's 77 field goal attempts against Howard were three-point tries. In the season opener and two pre-season games combined, the Jackets tried 109 threes out of 193 total field goal attempts.
- Tech made just 4-of-18 three-point field goals against Howard after hitting 13 of 29 from (44.8 percent) against Georgia Southern. Tech connected on 33 of 70 threepoint attempts (47.1 percent) in the two pre-season games
- Tech scored 50 of its 88 points in the paint against the Bison, more than in any game last season except Clayton State
- Tech has turned the ball over just 20 times in two games and forced 32, scoring 36 points from them.

Player Updates

- Miles Kelly has reached double figures in points in 10 straight games dating back to last Feb. 11 at Wake Forest (9 pts). With his 27 points against Howard, he has averaged 21.0 points over that stretch.
 - · Deebo Coleman has made at least one three-point



	2023-24	2022-23
At home	2-0	11-6
On the road	0-0	2-9
At neutral sites	0-0	1-0
Vs. top-10 opponents	0-0	0-0
Vs. top-25 opponents	0-0	1-0
Vs. teams over .500	1-0	7-15
Vs. teams under .500	0-0	6-2
Vs. teams at .500	1-0	2-1
While in the top 25	0-0	0-(
In November	2-0	4-0
In December	0-0	3-0
In January	0-0	1-7
In February	0-0	5-4
In March/April	0-0	2-1
Wearing white uniforms	2-0	8-7
Wearing gold uniforms	0-0	6-7
Wearing navy uniforms	0-0	0-0
Wearing gray uniforms	0-0	0-4
Wearing HBE uniforms	0-0	1-(
Game is decided by 5 pts./fewer or OT	1-0	4-3
Game is decided by 10/fewer or OT	1-0	7-7
Leading at the half	1-0	11-1
Trailing at the half	1-0	3-17
Tied at the half	0-0	1-(
Leading with 5:00 to play	1-0	10-2
Trailing with 5:00 to play	1-0	3-15
Tied with 5:00 to play	0-0	2-1
In overtime games	0-0	0-1
After a bye in the ACC schedule	0-0	0-1
Tech scores 100 or more points	0-0	0-0
Tech scores 70 or more points	2-0	12-0
Tech scores fewer than 70 points	0-0	3-15
Opponent scores 100 or more points	0-0	0-0
Opponent scores 70 or more	1-0	4-16
Opponent scores fewer than 70	1-0	10-0
Opponent scores fewer than 50	0-0	0-0
Tech shoots 50 pct. or better	0-0	1-(
Opponent shoots 50 pct. or better	1-0	1-6
Opponent shoots under 40 pct.	0-0	7-(
Tech has a higher FG% than opponent	0-0	12-2
Tech has a lower FG% than opponent	1-0	3-16
FG percentage is even	0-0	0-(
Tech has more 3-point FGs	1-0	11-6
Tech has fewer 3-point FGs	0-0	1-6
3-point FGs are even	0-0	3-4
Toch attempts more ET than appear	1.0	0.4
Tech attempts more FT than opponent Tech attempts fewer FT than opponent	1-0	9-2 6-16
Free throw attempts are even	0-0	0-10
Tech outrebounds opponent	2-0	9-{
Opponent outrebounds Tech	0-0	6-10
Rebounds are even	0-0	0-10
	2-0	12-6
Tech has fewer turnovers than opposed	0-0	3-9
	0-0	0-0
Tech has more turnovers than opponent	0.0	
Tech has more turnovers than opponent Turnovers are even	0-0 2-0	
Tech has more turnovers than opponent Turnovers are even Tech has more assists than turnovers	2-0	12-11
Tech has more turnovers than opponent Turnovers are even Tech has more assists than turnovers Committing more fouls	2-0	12-11 3-10
Tech has more turnovers than opponent Turnovers are even Tech has more assists than turnovers Committing more fouls Committing fewer fouls	2-0	12-11 3-10 8-4
Tech has more turnovers than opponent Turnovers are even Tech has more assists than turnovers Committing more fouls Committing fewer fouls Fouls are even	0-0 1-0 1-0	12-11 3-10 8-4 4-1
Tech has more turnovers than opponent Turnovers are even Tech has more assists than turnovers Committing more fouls Committing fewer fouls Fouls are even 4/more Jackets score in double figures	2-0 0-0 1-0 1-0	12-1° 3-1° 8-4 4-°
Tech has more turnovers than opponent Turnovers are even Tech has more assists than turnovers Committing more fouls Committing fewer fouls Fouls are even 4/more Jackets score in double figures A Jacket scores 20 or more	2-0 0-0 1-0 1-0 2-0 2-0	3-10 8-4 4-1 12-5 6-6
Tech has fewer turnovers than opponent Tech has more turnovers than opponent Turnovers are even Tech has more assists than turnovers Committing more fouls Committing fewer fouls Fouls are even 4/more Jackets score in double figures A Jacket scores 20 or more A Jacket scores 30 or more	2-0 0-0 1-0 1-0	3-13 8-4 4-1 12-5 6-3
Tech has more turnovers than opponent Turnovers are even Tech has more assists than turnovers Committing more fouls Committing fewer fouls Fouls are even 4/more Jackets score in double figures A Jacket scores 20 or more	2-0 0-0 1-0 1-0 2-0 2-0	3-10 8-4 4-1 12-5 6-6

field goal in 17 consecutive games, dating back to Jan. 17, 2023 when he went 0-5 vs. NC State. He hit 1-of-2 from distance against Howard and is 4-of-7 for the season.

- Kelly's eight free throws and 13 attempts against Howard were both career highs. Kelly set a school record in 2022-23 by making 89.8 percent of his free throw tries.
- Tyzhaun Claude has scored in double digits in each game and leads the Jackets in rebounding (8.0 rpg).
- Kowacie Reeves, Jr., has hit 58.8 percent of his shots from the floor in two games, 4-of-9 from three-point range, and 6-of-7 from the foul line. Only Deebo Coleman has shot better (8-12 FG, 4-7 on threes).
- Kyle Sturdivant has eight assists against one turnover through two games.

Carryover from 2022-23

- Over Tech's last 10 ACC games of 2022-23 (ACC Tournment included), the Yellow Jackets' rotation shortened to six or seven players, with the five starters playing more than 87 percent of the minutes.
- Tech's offensive efficiency rating as measured by KenPom.com was 104.4, the second-highest for the Jackets in seven seasons under Josh Pastner.
- Tech's season turnover rate of 10.6 per game was its lowest on record dating back to the 1992-93 season, when turnovers became an official NCAA statistic. The Jackets turned it over just 8.9 times per game in its last nine ACC games.
- Only four Tech players fouled out of a game in 2022-23, a program record. The fewest disqualifications by fouls by the Yellow Jackets over the past 57 years (1966-67 to the present) was five, by the 2011-12 and 2015-16 teams.
- Tech's leading scorer in 2022-23, sophomore guard
 Miles Kelly, averaged 19.8 points and 3.1 rebounds over the
 Yellow Jackets' last eight games, all in double figures, hitting
 47.7 percent from the floor and 44.3 percent from three-point range. He hit 30 three-point field goals over Tech's last six games.
- Kelly reached double figures in eight straight games to end the season, averaging 19.8 points and hitting 47.7 percent (53-of-111) from the floor and 43.3 percent (35-of-79) from three-point range.
- Kelly finished the season with an 89.8 success rate on 59 free throw attempts, breaking the Tech record of 88.73 percent by Anthony Morrow (63-of-71) in 2005-06. Kelly had a streak of 24 straight makes that ended Jan. 17 against NC State.
- Lance Terry lacked a total of one minute of playing the full 40 minutes in each of Tech's final five games last season. At Syracuse, he came out for the final 56 seconds when Tech emptied its bench in the 20-point victory. Against Pitt in the second round of the ACC Tournament, he fouled out with four seconds remaining. In the 11 games he played after returning from a hamstring injury, he played 40 minutes in five of them.
- Terry played the full 40 minutes in six of Tech's seven ACC wins (ACC Tournament games included). In those seven games, Terry averaged 17.7 points while connecting on 47.3 percent of his field goals (43-of-91), 52.1 percent of his threepoint attempts (25-of-48).
- In 11 games after returning from a hamstring injury, Terry averaged 13.3 points while hitting 43.4 percent of his field goals (53-of-122) and 43.3 percent of his threes (26-of-60). Terry reached double figures in points seven times in those 11 games, including his season-high-matching 24 points at Syracuse.
- Sturdivant averaged 12.6 points over his last 12 games, reaching double figures in nine of them, including his career nigh of 20 points at Syracuse. He made 20-of-57 from three-point range (35.1 pct.), 80.6 percent from the free throw line, and had a 53/19 assist-to-turnover ratio over that stretch.
- Deebo Coleman compiled an 20/4 assist-toturnover ratio across his last seven games of 2022-23. After missing double digits for five straight games, he finished the

A Make-or-Miss Game

Georgia Tech's offensive rankings vs. the ACC last 7 years (ACC regular season games only)

Year	PPG	FG Pct.	3pt FG Pct.
2022-23	66.8 (13)	.413 (15)	.341 (9)
2021-22	66.0 (12)	.428 (10)	.325 (11)
2020-21	71.8 (6)	.482 (2)	.360 (3)
2019-20	69.9 (9)	.462 (2)	.341 (6)
2018-19	60.7 (15)	.426 (8)	.306 (12)
2017-18	63.6 (14)	.419 (12)	.312 (15)
2016-17	65.1 (14)	.434 (14)	.309 (15)

season scoring 10 vs. Florida State and 17 vs. Pitt in the ACC Tournament.

Miles Stones

Georgia Tech's late-season surge in 2022-23 was amplified by Miles Kelly with the hottest streak of his career, averaging 19.8 points over Tech's last eight ACC games (tournament included) while connecting on 47.7 percent of his field goals and 44.3 percent of his three-point attempts.

Kelly made five or more three-point field goals in four straight games prior to FSU (made 4), a feat duplicated by only one other Tech player, Lewis Clinch in 2009. No Tech player has made five or more threes in five straight games.

KELLY'S LAST EIGHT ACC GAMES

Opponent	Min	Pts	FG	3FG	FT
Virginia Tech	37:17	15	6-11	3-6	0-0
at Pittsburgh	37:25	24	8-17	6-13	2-2
Louisville	37:40	19	6-11	5-10	2-2
at Syracuse*	38:35	*30	*10-19	*7-14	3-4
at Boston College	33:28	21	7-14	5-11	2-2
vs. Florida State	36:57	21	7-15	4-10	3-3
vs. Pittsburgh	40:00	16	5-13	3-8	3-3
Averages	37.1	19.8	47.7%	44.3%	94.4%
*career high					
•					

Kelly's Leap

Miles Kelly took the biggest leap of any Tech player from 2021-22 to 2022-23. The 6-6 guard emerged as one of the ACC's better scorers and one of its top three-point shooters.

Only three players in Tech history have managed to increase their scoring averages by 10 or more points year-over-year, and Kelly fell just shy of becoming the fourth, raising his norm by 9.9 points from his freshman season.

Kelly's points-per-game improvement in his scoring average was the second-best in the ACC this season.

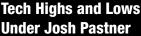
He also posted the third-highest scoring increase among Tech sophomores from their freshman seasons.

DOUBLE-DIGIT SCORING IMPROVEMENT*

Player	+PPG	From	To
Brook Steppe	12.4	6.5 (1978-79)	18.9 (1979-80)
Ben Lammers	10.3	3.6 (2015-16)	14.2 (2016-17)
Anthony Morrow	10.3	5.7 (2004-05)	16.0 (2005-06)
Miles Kelly	9.9	4.5 (2021-22)	14.4 (2022-23)
*from one season	to next		

40 Minutes to Victory

Senior guard **Lance Terry** played the full 40 minutes in all but one of Tech's seven ACC wins (tournament included) last season, the only exception was the final minute at Syracuse when Tech emptied its bench in a 20-point victory. In those six games, Terry averaged 17.7 points while connecting on 47.3 percent of his field goals, 52.1 percent of his three-point attempts (25-of-55).



Under Josh Pastner
Longest winning streak: 2 games (2023-24)
Longest ACC winning streak: n/a
Longest ACC home winning streak: n/a
Longest losing streak: n/a
Longest ACC losing streak: n/a
Most points scored in a game: 88 vs. Howard, 1/9/2023
Most points scored in a game (regulation): 88 vs. Howard, 1/9/2023
Most points scored - ACC game: n/a
Fewest points scored in a game: 84 vs. Georgia Southern, 11/6/2023
Fewest points scored - ACC game: n/a
Most points allowed in a game: 85 vs. Howard, 1/9/2023
Most points allowed in a game (regulation): 85 vs. Howard, 1/9/2023
Most points allowed - ACC game: n/a
Fewest points allowed in a game: 62 vs. Georgia Southern, 11/6/2023
Fewest points allowed - ACC game: n/a
Largest margin of victory: 22 vs. Georgia Southern (84-62), 11/6/2023
Largest margin of victory - ACC game: n/a
Largest margin of victory - road game: n/a
Largest margin of victory - ACC road game: n/a
Largest losing margin: n/a
Largest losing margin at home: n/a
Largest losing margin - ACC game: n/a
Most points allowed in a win: 85 vs. Howard, 11/9/2023

Largest deficit overcome to win a game: 14 vs. Howard (2nd half-16:55), 11/9/2023

Fewest points scored in a win: 84 vs. Georgia Southern, 11/6/2023

Largest 2nd-half deficit overcome to win a game: 14 vs. H	loward
(2nd half-16:55), 11/9/2023	
Largest deficit overcome to win a road game: n/a	

Largest lead given up in a loss: n/a	
Largest 2nd-half lead given up in a loss: n/a	
Highest FG pct.: 45.0 (27-60) vs. Georgia Southern, 11,	/6

Highest FG pct. - ACC game: n/a Lowest FG pct.: 44.2 (34-77) vs. Howard, 11/9/2023

Lowest FG pct. - ACC game: n/a

Highest 3-pt pct.: 44.8 (13-29) vs. Georgia Southern, 11/6/2023

Highest 3-pt pct. - ACC game: n/a Most 3-pt FG: 13 vs. Georgia Southern, 11/6/2023

Most points scored in a loss: n/a

Fewest points allowed in a loss: n/a

Most points scored in a loss (regulation): n/a

Most 3-pt FG - ACC game: n/a

Lowest 3-pt pct.: 22.2 (4-18) vs. Howard, 11/9/2023

Lowest 3-pt pct. - n/a

Highest FG pct. allowed: 50.0 (30-60) vs. Howard, 11/9/2023

Highest FG pct. allowed - ACC game: n/a

Lowest FG pct. allowed: 40.4 (23-57) vs. Georgia Southern, 11/6/2023

Lowest FG pct. allowed - ACC game: n/a

Highest 3-pt pct. allowed: 28.6 (6-21) vs. Howard, 11/9/2023

Highest 3-pt pct. allowed - ACC game: n/a

Lowest 3-pt pct, allowed: 27.3 (6-22) vs. Georgia Southern

Lowest 3-pt pct. allowed - ACC game: n/a

Highest FT pct.: 63.0 (17-27) vs. Georgia Southern, 11/6/2023

Highest FT pct. - ACC game: n/a

Lowest FT pct.: 59.3 (16-27) vs. Howard, 11/9/2023

Most free throws made: 17 vs. Georgia Southern, 11/9/2023

Most free throws attempted: 27 vs. Georgia Southern, 11/6/2023, and Howard, 11/9/2023

Fewest free throws made: 16 vs. Howard, 11/9/2023 Most assists: 17 vs. Georgia Southern, 11/6/2023

Most assists - ACC game: n/a

Fewest assists: 12 vs. Howard, 11/9/2023 Most turnovers: 13 vs. Georgia Southern, 11/6/2023

Fewest turnovers: 7 vs. Howard, 11/9/2023

Most blocked shots: 4 vs. Georgia Southern, 11/6/2023

Most steals: 10 vs. Georgia Southern, 11/6/2023

Opponent I	Minutes	Points	FG	3FG	FT
Miami	40	24	8-13	4-5	4-6
Notre Dame	40	19	8-15	3-6	0-0
Virginia Tech	40	14	4-10	2-5	4-6
Louisville	40	17	6-15	4-11	1-3
at Syracuse	39	24	8-14	7-10	1-1
at Boston Colleg	ge 40	17	6-15	3-5	2-2
vs. Florida State	40	9	3-9	2-6	1-1
Averages	39.8	17.7	47.3%	52.1%	68.4%

Sturdy Sturdivant

Senior point guard Kyle Sturdivant played the best basketball of his career over Georgia Tech's last 12 games in 2022-23, and became indispensable in the wake of an ankle injury that sidelined the other Yellow Jacket point guard, Deivon Smith, for the last seven games.

The 6-3 native of Norcross, Ga., averaged 12.8 points over the last 12 games, reaching double figures in nine of them. He made 20-of-57 from three-point range (35.1 pct.) over that stretch, and has a 53/19 assist/turnover ratio in his last 10

He accomplished Tech's first point/assist double-double in six years when he scored 11 points with 10 assists on Tech's Senior Day (Feb. 25) victory against Louisville. He scored a career-high 20 points to help the Jackets run away with a 96-76 win at Syracuse.

In Tech's last eight games, Sturdivant played more than 37 minutes in each game and averaged 13.0 points and 5.5 assists, hitting 44.4 percent of his shots from the floor and 20of-24 at the free throw line.

Five-Star Player Development

Notable player development successes over the past several seasons include Josh Okogie, Ben Lammers, Abdoulaye Gueye, James Banks III, Jose Alvarado, Moses Wright, Michael Devoe and Jordan Usher, who maximized their skill sets and their production and are now all playing professionally either in the United States or abroad.

Josh Okogie went from being ranked 11th in the state as a HS senior to a first-round NBA draft pick, and is now in his fifth season in the NBA. Gueye, a 6-9 forward, developed from a project player into an ACC-level contributor, and graduate transfer Brandon Alston had similar statistical numbers at the ACC level as he compiled in two seasons at Lehigh, and both are now playing professionally overseas.

James Banks III, a 6-10 center, made the ACC's All-Defensive team twice in two years and finished his career No. 8 in blocked shots at Tech. He has played two seasons with the Texas Legends in the G League

Jose Alvarado, a three-star guard out of Brooklyn, N.Y., who started as a freshman, improved his scoring, shooting and ballhandling every year as a Yellow Jacket, finishing his career with 1,429 points and ranking among the top 10 in Tech history in assists, steals and three-point field goals. He became the ACC's Defensive Player of the Year and a second-team All-ACC choice in 2021, and currently plays for the NBA's New Orleans

Moses Wright, an unheralded and unrated prospect from Raleigh, N.C., became a stalwart in the Tech lineup as a junior and the ACC Player of the Year as a senior. The 6-9 forward was Tech's leading scorer and rebounder on an ACC Championship squad and also made the conference all-defensive team. He was signed to the Los Angeles Clippers G League affiliate as a free agent, then signed a two-way contract with the Dallas Mavericks midway through the 2021-22 season. He played last season in China.

Michael Devoe, a four-star prospect out of Orlando, Fla., came to Tech as a heralded scorer and outside shooter, but developed into a much more rounded player by his senior year, when he led the Jackets in scoring and assists and was the team's third-leading rebounder and second-leading steal

Scoring	Impro	vement		
Freshman year to sophomore year				
Player	+PPG	From	To	
Brook Steppe	12.4	6.5 (1978-79)	18.9 (1979-80)	
Anthony Morrow	10.3	5.7 (2004-05)	16.0 (2005-06)	
Miles Kelly	9.9	4.5 (2021-22)	14.4 (2022-23)	
Roger Kaiser*	8.1	14.7 (1958-59)	22.8 (1959-60)	
Malcolm Mackey	8.0	7.3 (1989-90)	15.3 (1990-91)	
Gani Lawal	7.9	7.2 (2007-08)	15.1 (2008-09)	
Matt Harpring	6.5	12.1 (1994-95)	18.6 (1995-96)	
Michael Devoe	6.3	9.7 (2018-19)	16.0 (2019-20)	
James Forrest	6.2	13.3 (1991-92)	19.5 (1992-93)	
Pete Silas*	6.2	11.6 (1950-51)	17.8 (1951-52)	
Rich Yunkus*	6.0	24.1 (1968-69)	30.1 (1969-70)	
Alvin Jones	5.9	6.8 (1997-98)	12.7 (1998-99)	
Brian Oliver	5.3	7.1 (1986-87)	12.6 (1987-88)	
B.J. Elder	5.1	9.9 (2001-02)	15.0 (2002-03)	
*Sophomore to ju	ınior year (ı	ineligible as fres	shman)	

artist. As a senior, he was one of only nine players in Division I to average 17.9 points, 4.9 rebounds, 3.1 assists and 1.4 steals. Devoe played the 2022-23 season for the L.A. Clippers' G League team.

Jordan Usher, a four-star prospect from Canton, Ga., who played at Southern California for his first two seasons, started all but one game over two-plus seasons at Tech and was the Jackets' No. 2 scorer in 2021-22. He played his first professional season in 2022-23 in Turkey.

Winning Starts at Home

Georgia Tech has compiled a 123-68 record at home since McCamish Pavilion opened for the 2012-13 season. Tech set a program record for wins at home (17) in 2016-17, including a 7-2 ACC record and two NIT victories.

Tech was 37-29 against ACC teams at home the last seven seasons under Josh Pastner, including a 9-11 mark against ranked opponents, and had an 80-42 overall mark.

Tech has played 11 seasons in McCamish Pavilion, which was essentially brand new when it opened for the 2012-13 season. The only physical elements of McCamish Pavilion that remain from the venerable Alexander Memorial Coliseum are the roof and the 32 steel ribs that support it.

The capacity of McCamish Pavilion is 8,600, including 1,665 seats in the new balcony level and 6,935 seats in the lower seating bowl. There are no suites, but there is a club area that seats 500. Alexander Memorial Coliseum seated 9,191 spectators in its final configuration.

The most impressive features of McCamish Pavilion are its grand entrance, which fronts 10th and Fowler Streets, the ability for patrons to view the court from the main concourse all the way around, and the theatrical lighting system, which concentrates light on the court while leaving the seating areas dark, modeled after the Staples Center in Los Angeles and Madison Square Garden in New York.

Prior to the opening of McCamish Pavilion, Tech played 55 seasons in Alexander Memorial Coliseum, compiling a record of 556-194 (.741). Miami was the last team to play Tech in Alexander Memorial Coliseum, a game Tech won, and was the first ACC team to play in McCamish Pavilion on Jan. 5, which Miami won. For the 2011-12 season, Tech played its home games at Philips Arena and the Arena at Gwinnett.

Three Tech Alumni on NBA Rosters

Since 1982, Georgia Tech has produced 19 first-round NBA draft picks and 46 draft picks overall. A total of 42 Georgia Tech alumni have played in the NBA.

Three former Georgia Tech players played the 2022-23 season in the NBA - Jose Alvarado in his second season with the New Orleans Pelicans, Josh Okogie in his second season



The Last Time a Jacket...

Scored 30 or more points:

Led Tech in scoring off the bench:

Deivon Smith, 15 at Wake Forest, 2/11/2023

Grabbed 15 or more rebounds:

la'von Franklin, 19 vs. Florida State, 3/7/2023

Had 10 or more assists:

la'von Franklin 10 at Syracuse 2/28/2023

Had a point/assist double-double:

Svracuse. 2/25/2023 Kyle Sturdivant, 11 pts/10 ast vs. Syracu Had a point/rebound double-double:

yzhaun Claude, 10 pts/10 reb vs. Georgia Southern, 11/6/2023

Had a triple-double:

nklin, 14 pts/15 reb/10 ast at Syracuse, 2/28/2023 Ja'von Franklin, 14 pts/15 reb/10 as Played 40 minutes in regulation:

ance Terry, Ja'von Franklin vs. Florida State, 3/7/2023

Played every minute of an overtime game:

Jose Alvarado (45 minutes/1 OT) vs. Duke, 3/2/2 Played every minute of a multiple-OT game:

The Last Time the Jackets...

Scored 100 or more points:

Scored 100 or more points in regulation:

Scored 100 or more points in consecutive games:

vs. Jackson State (100-70) on 11/13/2006, Georgia State (103-74) on

Scored 100 or more points twice in one season:

16-81), 11/13/2015, Green Bay (107-77) on 11/19/2015

vs. Comell (116-81), 11/13/20 Allowed 100 or more points:

Allowed 100 or more points in regulation:

Shot 60 percent or better: .607 (34-56) at Georgia, 11/19/2021

Failed to make a three-point basket:

0-for-12 vs. Virginia, 1/22 Did not allow a three-point basket:

Failed to make a free throw:

I-for-3 vs. Pittsburgh, 1/14/20

Grabbed 50 or more rebounds:

Multiple players had a double-double:

Ja'von Franklin (12 pts/12 reb) and Deivon Smith (16 pts/10 reb) at Notre

Multiple players had 10 or more rebounds:

Rodney Howard (10) and Jordan Usher (13) at Syracuse, 2/21/2022

Had 25 or more assists:

Blocked 10 or more shots

Had 15 or more steals:

Had fewer than 10 turnovers:

Had 5 or more players in double-figures in points: Deebo Coleman (21), Miles Kelly (15), Lance Terry (14), Kyle Sturdivant (10, Ja'von Franklin (10) vs. Virginia Tech, 2/15/2023

Had 6 players in double-figures in points:

Tristan Maxwell (18), Jalon Moore (15), Kyle Sturdivant (13), Lance Terry (13), Rodney Howard (11), Miles Kelly (10) vs. Alabama State,

Had two or more players score 20 points: Lance Terry (24), Miles Kelly (20) vs. Miami, 1/4/2023

Had three or more players score 20 points:

Miles Kelly (30), Lance Terry (24), Kyle Sturdivant (20) at Syracuse,

Had no player score 10+ points:

Allowed no player to score 10+ points:

Had no player play 30 minutes:

Won by 30 or more points:

Won by 40 or more points:

Won by 50 or more points:

Clayton State (103-53), 1/23 Lost by 30 or more points:

Notre Dame (90-56), 2/26/

Played an overtime game: Notre Dame (lost 73-72), 1/

Defeated a Top 10 team:

Defeated a Top 25 team: #15/13 Florida State (80-75), 3/13/2021

Defeated a Top 10 team on the road:

Defeated a Top 25 team on the road:

#16/15 Virginia Tech (69-53), 2/23/201 Had a game postponed (subsequently rescheduled and played):

racuse, 12/29/2021 (COVID), played on 2/21/2022

Had a game cancelled:

Alabama A&M, 12/23/2021 (COVID)

with the Phoenix Suns after playing four years in Minnesota, and Thaddeus Young, a 17-year NBA veteran in his second full season with the Toronto Raptors.

Derrick Favors, a 12-year NBA veteran who found himself a free agent at the beginning of the 2022-23 season, is on the roster of the Chicago Bulls' G League team.

Two other former Yellow Jackets played a full season in the G League in 2022-23 and are now with different G League teams - former center James Banks III with the Maine Celtics. and Michael Devoe with the JZZ.

Moses Wright, who was on the Dallas Mavericks roster in 2021-22, is back in China for a second season.

Arts and Letters

Beginning with Moe Miller and Lance Storrs in the summer of 2011, every four-year scholarship senior in the Georgia Tech program has graduated, with the exception 2019 senior Ben Lammers, who is playing pro ball overseas and needs to complete one course, and 2021 senior Jose Alvarado, who likewise needs to complete one course.

Eleven different Georgia Tech players have made the ACC All-Academic team since it was established in 2011, with Marcus Georges-Hunt and Tadric Jackson making it twice.

Tech's men's basketball team has recorded the highest Academic Progress Report scores the last five years since the NCAA began tracking academic performance in 2004-05. The Jackets scored a perfect team single year APR score of 1000 three straight years from 2011-13.

BASKETBALL GRADUATES

2012 -	Derek Crain	Nick	Foreman

2013 - Mfon Udofia, Pierre Jordan (Master's), Brandon Reed

2014 - Kammeon Holsey, Daniel Miller, Jason Morris 2015 - Robert Sampson

2016 - Marcus George-Hunt, Travis Jorgenson

2017 - Josh Heath, Corey Heyward, Kellen McCormick (Master's), Jodan Price (Master's). Rand Rowland, Quinton Stephens

2018 - Tadric Jackson, Ben Lammers

2019 - Abdoulaye Gueye, Sylvester Ogbonda, Brandon Alston (Master's)

2020 - Evan Cole

2021 - Shembari Phillips, Malachi Rice, Moses Wright

2022 - Michael Devoe, Khalid Moore, Bubba Parham

Tech's NCAA Tournament History

Georgia Tech has played in the NCAA Tournament 17 times in its history. Sixteen of those appearances have occurred from 1985 to the present, 10 under Bobby Cremins and five under Paul Hewitt.

The most recent was 2021, when the Yellow Jackets

Offense/Defense Last 7 Years

Source: KenPom.com (Nat'l rank in parentheses)

Year	Tempo	Off. Eff.	Def. Eff.
2022-23	66.6 (212)	104.4 (182)	103.9 (149)
2021-22	68.0 (117)	100.4 (225)	99.2 (110)
2020-21	67.3 (223)	113.7 (22)	96.2 (68)
2019-20	70.0 (88)	103.0 (171)	91.8 (16)
2018-19	66.8 (225)	101.7 (228)	96.5 (43)
2017-18	66.1 (227)	103.6 (197)	98.7 (61)
2016-17	68.2 (179)	100.0 (259)	91.0 (6)

won the ACC Championship and earned an automatic bid, then fell 71-60 to Loyola Chicago in the opening round of the Midwest Regional.

That ended an 11-year hiatus from the NCAA Tournament that dated back to 2010, when the Yellow Jackets defeated Oklahoma State in the first round before losing to Ohio State in the round of 32 of the Midwest Regional

Tech has a record of 23-17 in NCAA Tournament play, highlighted by its 2004 trip to the NCAA title game as well as a Final Four berth in 1990. The Yellow Jackets have reached the NCAA Sweet 16 seven times (1960, 1985, 1986, 1990, 1992, 1996, 2004).

The 2004 and 2005 appearances were Tech's first backto-back appearances since Bobby Cremins led the Institute to the Big Dance nine straight years from 1985-93.

Georgia Tech has won at least one game in 11 of its 17 previous NCAA Tournament appearances.

Tech's ACC Tournament History

Georgia Tech has played in 43 ACC Tournaments (did not play in 2020 due to NCAA sanctions), and has a 29-39 all-time record in the event. The Yellow Jackets have won four championships, in 1985 (Atlanta), 1990 (Charlotte), 1993 (Charlotte) and 2021 (Greensboro).

Tech has been a runner-up four times (1986, 1996, 2005, 2010). The 1986, 1996 and 2010 runs to the finals occurred in Greensboro. Tech also made the finals in 2005 at the Verizon Center in Washington, D.C.

Tech was 0-2 in the ACC Tournament under coach Dwane Morrison, 15-16 under Bobby Cremins (including all three titles), 9-11 under Paul Hewitt (runner-up in 2005 and 2010), 2-5 under Brian Gregory. and 3-5 under Josh Pastner.

Tech did not play in the 2020 tournament while serving an NCAA postseason ban.

Opponent	Overall	in ACC	Tourney	In McCamish Pavilion	In Opponent Current Venue	Current Streak
Boston College	19-12	15-11	1-3	4-1	6-6	Won 5
Clemson	67-77	39-54	4-1	6-5	9-42	Lost 3
Duke	24-77	20-65	3-7	1-5	5-38	Lost 2
Florida State	33-45	23-31	2-2	3-3	9-18	Won 1
Louisville	15-26	2-10	0-1	2-4	0-5	Won 1
Miami	13-16	11-15	1-1	3-4	4-7	Won 1
North Carolina	27-72	25-58	5-4	1-5	5-27	Lost 3
NC State	44-58	36-44	3-3	2-4	7-11	Lost 1
Notre Dame	13-15	7-13	0-1	7-3	1-10	Won 1
Pittsburgh	12-8	7-8	0-2	5-2	2-4	Lost 3
Syracuse	8-9	6-6		4-2	3-5	Won 1
Virginia	40-47	38-46	5-5	2-5	1-10	Lost 10
Virginia Tech	9-22	7-18	1-3	3-5	2-11	Won 1
Wake Forest	46-42	45-40	0-4	6-1	10-21	Lost 2

Tech in the NBA / G League

Player (years at Tech)	Team
Jose Alvarado (2017-21)	New Orleans Pelicans
James Banks III (2018-20)	Maine Celtics (G League)
Michael Devoe (2018-22)	Salt Lake City Stars (G League)
Derrick Favors (2009-10)	Windy City Bulls (G League)
Josh Okogie (2016-18)	Phoenix Suns
Thaddeus Young (2006-07)	Toronto Raptors

Tech Alumni Elsewhere

Player (years at Tech)	Current/Most Recent Team
Brandon Alston (2017-19)	Batumi (Georgian Superleague)
Alade Aminu (2005-09)	Rigantes de Carolina (Puerto Rican BSN)
Demarco Cox (2014-15)	Quimper (France)
Mouhammad Faye (2006-08)	Promithias (Greece)
Ja'von Franklin (2022-23)	Borac CA (Serbia)
Marcus Georges-Hunt (2012-1	6) Kuwait (Kuwait D!)
Trae Golden (2013-14)	Beijing (China)
Abdoulaye Gueye (2014-19)	Sigortam (Turkish BTL)
Josh Heath (2014-17)	Spirou Basket Charleroi (Belgium)
Ben Lammers (2014-18)	Gran Canaria (Spain)
Gani Lawal (2007-10)	Plateros de Fresnillo (Mexico LNBP)
Daniel Miller (2009-14)	Levanga Hokkaido Sapporo (Japan)
Charles Mitchell (2014-16)	Obera (Argentinian La Liga)
Khalid Moore (2018-22)	GS Lavrio AC (Greece)
Zachery Peacock (2006-10)	FOS Provence (France)
Shembari Phillips (2018-20)	Baskets Koblenz (Germany)
Glen Rice, Jr. (2009-12)	Power (Big3)
Robert Sampson (2013-15)	Nhatrang Dolphins (Vietnam)
Avi Schafer (2017-19)	Mikawa Sea Horses (Japan)
Adam Smith (2015-16)	Bilbao (Spain)
Jordan Usher (2019-22)	Perth Wildcats (Australia)
James White (2015-16)	Mauricio Baez (Dominican Republic)
Moses Wright (2017-21)	Zhejiang Golden Bulls (China)

Former Tech Players in Coaching

Player (years at Tech)	Current Position
Kenny Anderson (1989-91)	Fisk University HC
Ty Anderson (2006-09)	Wofford AC
Rod Balanis (1990-94)	Howard AC
Anthony Byrd (1981-84)	Knightdale (N.C.) HS HC
Shaun Fein (1999-2001)	Los Angeles Clippers AC
Jarrett Jack (2002-05)	Detroit Pistons AC
Winston Neal (1999-01)	Columbia State (Tenn.) HC
Fred Vinson (1992-94)	New Orleans Pelicans AC
Mfon Udofia (2009-13)	Long Island Nets (G League) HC

Former Tech Coaches in Coaching

Coach (years at Tech)	Current Position
Amir Abdur-Rahim (2011-12)	South Florida HC
Sherman Dillard (1988-94)	Iowa AC
Chad Dollar (2011-16)	Cincinnati AHC
Brian Eskildsen (2022-23)	UC Santa Barbara AC
Bruce Evans (2012-16)	North Florida AC
Tavaras Hardy (2016-18)	Loyola-Maryland HC
Paul Hewitt (2000-11)	Ontario (G League) HC
Chris Kreider (2007-09)	SMU AC
Darryl LaBarrie (2010-11, 2016-18)	Tulane AC
Robert McCullum (2010-11)	Florida A&M HC
Mamadou N'Diaye (2014-16)	Central Florida AC
Billy Schmidt (2011-14)	Chicago Bulls AC
Cliff Warren (2000-05)	SMU AC
Anthony Wilkins (2018-23)	Vanderbilt AC
Charlton Young (2005-09)	Missouri AC

Career Games With ...

Led Tech in Points	2023-24	Career
Deebo Coleman	-	4
Miles Kelly	2	14
Kyle Sturdivant	-	3
Lance Terry	_	5
<u>Lanco tony</u>		
Led Tech in Rebounds	2023-24	Career
Tyzhaun Claude	1	1
Kowacie Reeves, Jr.	1	1
Double-Figure Points	2023-24	Career
Tyzhaun Claude	2	2
Deebo Coleman	1_	22
Miles Kelly	2	30
Kowacie Reeves, Jr.	1	1
Kyle Sturdivant	1_	27
Lance Terry	-	#46
#includes 33 at Gardner-Webb		
		_
20-plus Points	2023-24	Career
Deebo Coleman	-	1
Deebo Coleman Miles Kelly	2023-24	1 9
Deebo Coleman Miles Kelly Kyle Sturdivant	-	1 9 1
Deebo Coleman Miles Kelly Kyle Sturdivant Lance Terry	-	1 9
Deebo Coleman Miles Kelly Kyle Sturdivant	-	1 9 1
Deebo Coleman Miles Kelly Kyle Sturdivant Lance Terry #includes 5 at Gardner-Webb	2	1 9 1 #6
Deebo Coleman Miles Kelly Kyle Sturdivant Lance Terry #includes 5 at Gardner-Webb 30-plus Points	-	1 9 1 #6
Deebo Coleman Miles Kelly Kyle Sturdivant Lance Terry #includes 5 at Gardner-Webb	2	1 9 1 #6
Deebo Coleman Miles Kelly Kyle Sturdivant Lance Terry #includes 5 at Gardner-Webb 30-plus Points Miles Kelly	2	1 9 1 #6
Deebo Coleman Miles Kelly Kyle Sturdivant Lance Terry #includes 5 at Gardner-Webb 30-plus Points	2 - - - - 2023-24 1	1 9 1 #6 Career
Deebo Coleman Miles Kelly Kyle Sturdivant Lance Terry #includes 5 at Gardner-Webb 30-plus Points Miles Kelly 10-plus Rebounds	2 - - - - 2023-24 1	1 9 1 #6 Career
Deebo Coleman Miles Kelly Kyle Sturdivant Lance Terry #includes 5 at Gardner-Webb 30-plus Points Miles Kelly 10-plus Rebounds	2 - - - - 2023-24 1	1 9 1 #6 Career
Deebo Coleman Miles Kelly Kyle Sturdivant Lance Terry #includes 5 at Gardner-Webb 30-plus Points Miles Kelly 10-plus Rebounds Tyzhaun Claude	2023-24 2023-24 1	1 9 1 #6 Career 1 Career 1
Deebo Coleman Miles Kelly Kyle Sturdivant Lance Terry #includes 5 at Gardner-Webb 30-plus Points Miles Kelly 10-plus Rebounds Tyzhaun Claude Double-Doubles	2023-24 2023-24 1 2023-24 2023-24	1 9 1 #6 Career 1 Career 1
Deebo Coleman Miles Kelly Kyle Sturdivant Lance Terry #includes 5 at Gardner-Webb 30-plus Points Miles Kelly 10-plus Rebounds Tyzhaun Claude Double-Doubles Tyzhaun Claude	2023-24 2023-24 1 2023-24 2023-24	1 9 1 46 Career 1 Career 1
Deebo Coleman Miles Kelly Kyle Sturdivant Lance Terry #includes 5 at Gardner-Webb 30-plus Points Miles Kelly 10-plus Rebounds Tyzhaun Claude Double-Doubles Tyzhaun Claude Kyle Sturdivant	2023-24 2023-24 1 2023-24 2023-24	1 9 1 46 Career 1 Career 1
Deebo Coleman Miles Kelly Kyle Sturdivant Lance Terry #includes 5 at Gardner-Webb 30-plus Points Miles Kelly 10-plus Rebounds Tyzhaun Claude Double-Doubles Tyzhaun Claude Kyle Sturdivant	2023-24 2023-24 1 2023-24 2023-24	1 9 1 46 Career 1 Career 1

Tech Among ACC Leaders

All Games	Player	#	Rank
Points per game	Miles Kelly	26.00	1
Rebounds per game	Tyzhaun Claude	8.00	9
Off. reb. per game	Tyzhaun Claude	4.00	4
	Miles Kelly	3.00	6
Assist/TO ratio	Kyle Sturdivant	8.00	3
	Tyzhaun Claude	6.00	4
Assists per game	Kyle Sturdivant	4.00	10
Steals per game	Kowacie Reeves, Jr.	2.00	7
Field goals made	Miles Kelly	18	3
Field goal attempts	Miles Kelly	42	1
Free throws made	Miles Kelly	11	4
3-pt FG per game	Miles Kelly	2.50	10
3-pt FG made	Miles Kelly	5	7
3-pt FG attempts	Miles Kelly	14	2
Minutes per game	Kowacie Reeves, Jr.	33.53	6

McCamish Pavilion 411

Name: McCamish Pavilion (mc-CAM-ish), named for Atlanta insurance executive Hank McCamish who gave the lead gift for the facility

Capacity: approximately 8,600 (6935 court level, 1665 balcony level)

Cost: \$50 million
Contractor: Whiting-Turner
Architect: Populous

Cremins Court: the court remains named for the former Tech head coach

Alexander Courtyard: located at the Fowler Street entrance, honors the former Tech director of athletics and the history of the former Tech home arena named for him

Grand entrance: 10th and Fowler Streets, foyer includes graphic representations of retired jerseys and Tech's two Final Four appearances

Other entrances: West entrance off Fowler Street (students and media), East entrance from main arena parking (for club patrons)

Features: center-hung scoreboard and video boards, mezzanine fascia ribbon boards, theatrical lighting, primarily chairback seating, club area

Facts and Dates

- 2,500 cubic yards of concrete removed
- 3,000 cubic yards of concrete installed
- 500 tons of new steel installed
- Over 1 mile of new railing installed
- 20,000 gallons of paint used
- 2,000 feet of new mechanical piping
- 2,500 feet of new ductwork
- \$4M in new audio-visual and scoreboards
- 50 TV's throughout the concourse and Callaway Club
- Farthest distance material traveled to site: 4,835 miles
- Shortest distance material traveled to site: 1 mile
- Number of Tech alumni involved in the project: over 100
- Number of days construction took: 520
- Number of 1950's old style Coke bottles found while installing the underground foundations: 11
- Number of new staircases: 13
- Number of new sports lights for the competition floor: Over 300
- 270-degree court view from concourse

Groundbreaking: May 5, 2011

Opening: October, 2012

First public event: Oct. 21, 2012 - Jacket Jam (men's and women's scrimmages)

First men's game: Nov. 9, 2012 vs. Tulane

Head coaches: Brian Gregory of Georgia Tech, Ed

Conroy of Tulane

Officiating crew: Karl Hess, Gary Maxwell, Raymond Styons

TV announce crew: Tom Werme, Cory Alexander (ACC

Network, syndicated over-the-air iteration)

First Tech points: Marcus Georges-Hunt (2 FT, 18:13,

Ist half)

First basket: Tulane's Josh Davis (18:44, 1st half)
Attendance: 8,600 (sellout)

First women's game: Nov. 11, 2012 vs. Tennessee

Tech played 55 seasons in Alexander Memorial Coliseum, compiling a record of 556-194 (.741). Miami was the last team to play Tech there, a game Tech won, and was the first ACC team to play in McCamish Pavilion, which Miami won. For the 2011-12 season, Tech played its home games at Philips Arena and the Arena at Gwinnett.



BIO UPDATES

Head Coach Damon Stoudamire • 1st season at Tech

Well-known throughout the basketball world for his success as a player and coach at the collegiate and professional levels, Damon Stoudamire became the 15th head coach in Georgia Tech men's basketball history on March 14, 2023.

Stoudamire comes to Georgia Tech after most recently serving as an assistant coach of the Boston Celtics, who currently sit atop the NBA's Atlantic Division standings. He was with the Celtics for nearly two seasons (2021-22 and 2022-23), after a successful five-season stint as the head coach at Pacific (2016-21). At Pacific, he was named West Coast Conference Coach of the Year in 2020 after leading the Tigers to a 23-10 record in 2019-20, good for the program's best winning percentage (.697) in 15 years, and a third-place finish in the powerful WCC (behind only national powers Gonzaga and St. Mary's). He also was honored with the Ben Jobe Award, given annually to the nation's top minority head coach.

Stoudamire established himself as one of his generation's premier players when he was a three-time all-conference performer, the 1995 Pac 10 co-Player of the Year and a consensus first-team All-American at Arizona, where he played for four seasons from 1991-95. After helping lead the Wildcats to the Final Four as a junior in 1994, he capped his collegiate career by averaging 22.8 points per game, en route to the co-conference Player of the Year and consensus first-team All-America recognition in 1995. He was a finalist for 1995 Wooden Award (National Player of the Year).

At the conclusion of his Arizona career, Stoudamire was the Wildcats' all-time leader in 3-pointers made (272) and ranked second in points (1,849) and fourth in assists (663). He was the only player in Arizona history with two 40-point games.

His amateur career also included helping lead the United States to the gold medal in the 1993 World University Games (where he led the team in assists and steals despite being the youngest player on the roster) and the bronze at the 1994 Goodwill Games.

Stoudamire was selected by the Toronto Raptors with the seventh overall pick in the 1995 NBA Draft and averaged 13.4 points and 6.1 assists per game over the course of a 13-year professional playing career that included stints with the Raptors (1995-98), Portland Trail Blazers (1998-05), Memphis Grizzlies (2005-08) and San Antonio Spurs (2008). He was named the 1996 NBA Rookie of the Year after averaging 19 points and 9.3 assists per game in his first NBA campaign, the first of four-straight seasons that he averaged at least 17 points and eight assists per contest.

Following the conclusion of his NBA playing career in 2008, Stoudamire immediately embarked on his coaching career, beginning as director of player development at Rice in 2008-09. He then went on to serve as an assistant coach with the Memphis Grizzlies for two seasons (2009-11), before getting back into the college game with stints as an assistant at Memphis (2011-13), his alma mater Arizona (2013-15) and again at Memphis (2015-16).

After helping lead Memphis and Arizona to four conference championships (two Conference USA titles at Memphis, two Pac-12 crowns at Arizona) and four NCAA Tournament berths (including back-to-back Elite Eight appearances at Arizona) in six seasons, Stoudamire was hired as the head coach at Pacific in 2016. He inherited a program coming off an 8-20 campaign and quickly built it into a WCC contender, highlighted by the 23-10 campaign in 2019-20. The Tigers' 11-5 conference record that season remains their most-ever wins in WCC play. Combined with a 9-9 record in league play in 2017-18, Stoudamire led Pacific to its only two .500-or-better conference records since the Tigers joined the WCC in 2013-14.

After posting a 9-9 overall record during the Covid-shortened 2020-21 season, Stoudamire returned to the NBA as an assistant coach for the Celtics. In his first season in Boston, he helped lead the Celtics to the 2022 NBA Finals. This season, the Celtics stand in first place in the Atlantic Division and in second both in the Eastern Conference and in the NBA's overall league standings. With Boston, he coached a pair of metro-Atlanta natives in Malcolm Brogdon (Norcross, Ga.) and Jaylen Brown (Alpharetta, Ga.).

A Portland, Ore. native, Stoudamire, 50, graduated from Woodrow Wilson High School in 1991 and earned his bachelor's degree from Arizona in 2008. He has a daughter, Kemeco, and two sons, Damon and Brandon.

Stoudamire as a Head Coach

Season	School	Overall	Conference	Postseason
2016-17	Pacific	11-22	4-14 / 9th	
2017-18	Pacific	14-18	9-9 / t4th	
2018-19	Pacific	14-18	4-12 / 9th	
2019-20	Pacific	23-10	11-5 / t3rd	
2020-21	Pacific	9-9	6-7 / 5th	
at Pacific	5 years	71-77	34-47	
2023-24	Georgia Tech	2-0	0-0	
at Georgia Tech	1st year	2-0	0-0	
Career	6th year	73-77	34-47	

Stoudamire Coaching Resume

- Georgia Tech, head coach (2023-present)
- Boston Celtics, assistant coach (2021-23)
- Pacific, head coach (2016-21)
- Memphis, assistant coach (2015-16)
 Arizana, assistant coach (2013-15)
- Arizona, assistant coach (2013-15)
- Rice, director of player development (2008-09)
- Memphis, assistant coach (2011-13)
- Memphis Grizzlies, assistant coach (2009-11)

Honors: All-Pac-10 Conference (1993, 1994, 1995), Pac-10 Co-Player of the Year (1995), Consensus first-team All-American (1995), finalist for the Wooden Award (1995), West Coast Conference Coach of the Year (2020), Ben Jobe Award (2020)

Playing Experience: Lettered four years at Arizona (1991-95), Toronto Raptors (1995-98), Portland Trail Blazers (1998-2005), Memphis Grizzlies (2005-08), San Antonio Spurs (2008)

Coaching Staff

KARL HOBBS

Associate Head Coach • 1st season at Tech

Karl Hobbs, who directed George Washington to three straight NCAA Tournament appearances as a head coach, captured two national titles as an assistant at Connecticut and helped Rutgers to three post-season appearances in his most recent stop, joined the Georgia Tech men's basketball staff as associate head coach in April of 2023.

Hobbs has 36 seasons of Division I coaching experience and 21 post-season appearances on his resume, and comes to The Flats following seven seasons as associate head coach at Rutgers. He helped guide the Scarlet Knights to post-season appearances each of the past three seasons, including back-to-back appearances in the NCAA Tournament in 2021 and 2022, marking the first time RU made the big dance in consecutive seasons since 1976. Hobbs helped Rutgers snap a 30-year NCAA Tournament drought when the Scarlet Knights earned a berth in the 2021 the NCAA Tournament, their first appearance since 1991.

TERRY PARKER, JR. Assistant Coach • 1st season at Tech

After helping lead UAB to 78 victories and trips to the NCAA Tournament and NIT during the last three seasons, Terry Parker, Jr., joined Georgia Tech's men's basketball coaching staff in April of 2023.

The Decatur, Ga., native brings 13 years of Division I coaching experience to the Yellow Jackets' program after stops at UAB, Indiana State, Utah Valley University and Nicholls State.

Parker was a part of Blazer teams that won 29 games and reached the NIT finals in 2022-23, which followed a 27-8 season and an NCAA Tournament berth in 2021-22. UAB went 22-7 his first season in 2020-21. Five Blazers earned all-Conference USA honors during his time in Birmingham, including 2002 C-USA Player of the Year Jordan "Jelly" Walker..

PERSHIN WILLIAMS

Assistant Coach • 1st season at Tech

A former graduate assistant with the Georgia Tech men's basketball program, Pershin Williams joined the Yellow Jackets' men's basketball staff as assistant coach in April of 2023 following four seasons on the bench at Kennesaw State.

Now with 12 years of full-time college coaching experience, Williams helped head coach Amir Abdur-Rahim build the KSU program into a championship team in the Atlantic Sun Conference and an NCAA Tournament team in 2023. KSU went 26-9 last season, 15-3 in the A-Sun, and three Owls earned all-conference recognition after being picked to finish eighth in the pre-season conference poll.

NATE BABCOCK

Assistant Coach • 1st season at Tech

After two seasons as an assistant coach with the Grand Rapids Gold in the G League, Nate Babcock joined the Georgia Tech men's basketball staff as quality control coach in June of 2023. He returns to the collegiate ranks after nine years on the professional level.

Prior to his time in Grand Rapids, the G League affiliate of the Denver Nuggets, Babcock spent seven years in various support roles in the NBA and G League. He joined the Gold after three years as the special assistant to the head coach with the Atlanta Hawks organization where he assisted with player development as well as opponent scouting and game preparation.

BONZI WELLS

Assistant Coach • 1st season at Tech

A 12-year veteran of professional basketball, including 10 in the National Basketball Association, Bonzi Wells joined the Georgia Tech men's basketball staff as an assistant coach in August of 2023. Wells will concentrate his efforts on player development and on-court coaching.

Wells, 46, came to Tech following two seasons as the head coach at Division II LeMoyne-Owen College in Memphis, Tenn., where he led the Magicians to a 34-23 record across his two years, including an 18-11 mark in 2022-23.

BIO UPDATES (see game-by-game stats and career highs in stat pack)

24 • Amaree Abram • G • 6-4 • 195 • So.

- Name pronounced "uh-MAR-ee" ... Also answers to the nickname "Mo"
- Started each of the first two games for Tech this season, averaging 18.5 minutes, 5.5 points, 2.5 assists per game
- Former four-star guard prospect out of Texas who transferred from Ole Miss following his freshman season, joined the Yellow Jackets in the summer of 2023
- Has three years of eligibility after starting 22 games and averaging 21 minutes as a freshman
- Was invited to participate in training camp for the USA Basketball U19 team that was to compete in the FIBA Men's U19 World Cup, but did not make the cut to the 18 finalists
- Left-handed point guard who was one of the most promising freshman guards in the SEC in 2022-23 with excellent positional size, high-level scoring and passing ability and high intensity on
- Saw action in all 33 games for Ole Miss during his first year, starting in 22 games ... Averaged 21.0 minutes per contest
- Recorded 8.0 points, 2.0 rebounds, and 2.0 assists per contest ... Fourth on the team in scoring and second in assists
- Finished second on the team with 39 three pointers made, shooting a team-high 36.4 percent from deep

12 • Tyzhaun Claude • F • 6-7 • 226 • Sr.

- First name pronounced "tie-ZHON" but goes by "Ty" ... Graduate treansfer with one year of
- Started each of the first two games this season, posting a double-double (10 pts/10 reb) against Georgia Southern and 19 points vs. Howard
- Has hit 47.8 percent of his shots from the floor, has averaged 8.0 rebounds and has a 6-to-1 assist/turnover ratio
- One of the top scorers and rebounders in the Southern Conference in 2022-23, earned thirdteam all-conference honors for Western Carolina after starting his college career at Morehead State
- Second on the WCU roster with 15.4 points per game and snagged a SoCon-best 8.6 rebounds per game
- His 3.2 offensive boards per contest were likewise tops in the league while ranking 30th in the NCAA
- In 28 games played, finished with double-figure scoring 27 times, including 15 consecutive games to close season
- Logged a team-best 11 double-doubles
- Led the Catamounts in blocked shots, and shot 52.3 percent from the floor and 72 percent from the free throw line
- Made the Southern Conference all-tournament team in 2023 after averaging 15.0 points and 8.0 rebounds in two games

3 • Dallan "Deebo" Coleman • G • 6-6 • 210 • Jr.

- Wing guard who started a team-high 31 games last season (limited vs. Alabama State and Clemson due to achilles issue), reaching double-figure points in 14
- Has come off the bench to average 12.0 points in Tech's first two games
- Leads the Jackets in shooting percentage from the floor (.667) and from three-point range (.571)
- In 2022-23, was No. 4 on the Tech stat chart in scoring (9.5 ppg), No. 2 in minutes per game (31.3) and three-point field goals (57-of-175) ... No. 3 in free throws (51-of-74) and No. 4 in three-point percentage (32.6 pct.)
- Took 175 of his 274 field goal attempts (63.9 pct.) from behind the three-point arc, by far the highest percentage on the team ... Also was effective as a scorer inside (46-of-99 FG, 46.5 percent inside 3pt line)
- Focused less on scoring to concentrate on defense and facilitating the offense in later games ... Had an 20-to-4 assist/turnover ratio in the last seven games while averaging 8.7 points
- In ACC games, averaged 9.1 points per game (fourth on team) while hitting 35.9 percent from the floor, 31.6 percent (36-of-114) on threes
- Scored a career-best 21 points in Tech's win over Virginia Tech (6-10 FG, 3-4 3pt FG, 6-8 FT) ... Averaged 13.5 points in two ACC Tournament games while hitting 8-of-20 from the floor and 5-of-13 from three-point range
- Scored 17 points Jan. 21 against Syracuse (6-9 FG, 5-8 3pt FG), playing all 40 minutes ,,, Scored 16 points in win at Georgia State in the second game of the season, hitting career highs for free throws made and attempted (9-of-13)
- The highest-rated high school prospect to sign with the Yellow Jackets ... Consensus four-star prospect, rated at No. 48 in the class of 2021 according to the 247Sports Composite rankings
- Named Florida's Mr. Basketball as well as the Florida Class 4A Player of the Year as a senior
- Born and raised in Memphis, Tenn., spent his high school years in Jacksovnille, Fla., area, where his father, Ran, is a high school head coach

10 • Ebenezer Dowuona • C • 6-11 • 230 • Sr.

- Last name pronounced "duh-WANNA" ... Goes by "Ebe" (eee-bee)
- In his fourth season, but is eligible to take a COVID year if he chooses
- Averaged 7.1 minuted off the bench in Tech's firdt two games
- Former four-star high school prospect in the state of Georgia who played three seasons at NC State before enrolling at Georgia Tech in the summer of 2023
- Athletic post player who is strong on the boards and protecting the rim
- Played in 61 games, starting 30, over the last two seasons with the Wolfpack
- · Averaged 2.6 points and 2.7 rebounds, connecting on 51 percent of his shots from the floor across three seasons
- Helped lift the Wolfpack to a berth in the NIT as a freshman and the NCAA Tournament in 2022-23
- Best season came in 2021-22 when he started 27 games and averaged 4.1 points (55.9 pct. FG) and 4.1 rebounds in 31 games
- Blocked 80 shots over the last two seasons
- High school teammate of Lance Terry at The Heritage School in Newnan, Ga.

5 • Tafara Gapare • F • 6-9 • 206 • So.

- Name pronounced "tuh-FAR-uh guh-PAR-ee"
- Started each of Tech's first two games, averaging 12.8 minutes ... Blocked three shots against Georgia Southern
- Former four-star-rated recruit from New Zealand who spent his senior year of high school in Connecticut and played his freshman year at Massachusetts
- Enrolled for the summer, 2023 term and has three seasons of eligibility remaining
- Averaged 12.4 minutes per game over 30 games as a freshman at UMass
- Averaged 3.4 points and 2.1 rebounds per game, while shooting 31.2 percent from the field for the Minutemen
- Despite limited playing time, he led the team in blocked shots (20) and went to the free throw line 40 times
- Scored a season-high 15 points against Albany
- Spent the 2021-22 year at the South Kent School in Connecticut ... Ranked as the No. 1 player in Connecticut and No. 10 power forward by 247Sports for the Class of 2023

2 • Naithan George • G • 6-3 • 180 • Fr.

- Goes by "Nait"
- Point guard from Canada who attended Dream City Christian School in Glendale, Ariz., his last three years of high school
- Enrolled for fall semester and eligible to play in 2023-24
- · Exceptional court vision and tremendous work ethic
- Solid two-level scorer who is committed to playing both ends of the floor
- Chose Tech over offers from Texas A&M Corpus Christi, Sam Houston State, Seattle
- Averaged 15 points, eight assists and five rebounds per game in 2022-23 at Dream City Christian, which fields a national team that competes against junior colleges and on The Grind Session prep
- Led to state championships in 2022 and 2023
- Earned all-breakout honors at the Peach Jam playing for the Arizona Unity team, averaging 10 points, 4.8 rebounds and 3.7 assists over six games (27.2 minutes per game)





BIO UPDATES (see game-by-game stats and career highs in stat pack)

13 • Miles Kelly • G • 6-6 • 180 • Jr.

- Accurate shooter from long range who also played some point and developed into a consistently productive scorer for the Yellow Jackets
- Has started his junior season hot, scoring 25 points against Georgia Southern and 27 vs. Howard, scoring the majority of his points in the key stretches that allowed Tech to take control of each win
- Scored 16 of his 27 during Tech's run that erased a 14-point deficit in the second half of the Jackets' game 2 win over Howard
- Has made nine field goals in each game this season, one shy of his career best of 10 set last season at Syracuse
- Has hit 42.9 percent of his shots from the floor and 35.7 percent from three-point range
- Has scored in double digits in 10 straight games, averaging 21 points over that stretch
- Leading scorer for the Jackets (14.4 ppg) overall and in conference games (14.8 ppg) as a sophomore ... Reached double figures in 25 games total
- Averaged 19.8 points and 3.1 rebounds over Tech's last eight games of 2022-23, hitting 47.7 percent from the floor (53-of-111), 44.3 percent (35-of-79) from three-point range ... Includes 24 points and six three-pointers against Pitt, 19 points with five threes against Louisville, a career-high 30 points with seven threes vs. Syracuse, and 21 points with five threes in Tech's last four regular season games
- Kelly's 9.9 points-per-game improvement in his scoring average was the second-best in the ACC
- Tech's top three-point shooter for the season by volume and No. 2 by percentage (89-of-235, 37.9 pct. overall; 61-of-159, 38.4 pct. in ACC games)
- In ACC games, shot 40.2 percent from the floor, 38.4 percent from three-point range and 93.5 percent from the free throw line
- Led Tech and set a program record for free throw percentage (89.83 pct. on 59 attempts), breaking the previous mark of 88.73 percent set by Anthony Morrow in 2005-06 ... Had a streak of 24 straight FT made at one point in the season
- Had a streak of 11 double-digit scoring games end against Pitt on Jan. 14 ... Averaged 15.9 points over the streak, 3.6 rebounds, while hitting 44.3 percent from the floor (58-for-131) and 44.7 (34-of-76) on threes
- Led Tech in scoring in 11 games (21 vs. Iowa, 16 vs. Northeastern, 17 vs. Georgia, 15 at North Carolina, 17 vs. Clemson, 20 vs. Virginia, 17 at NC State, 24 at Pitt, 30 at Syracuse, 21 at Boston College, 21 vs. FSU)
- Came off the bench in Tech's first five games last season before getting his first start against North Alabama ... Started 19 of 20 regular season ACC games ... Averaged team-high 32.4 minutes per game (33.4 in ACC games)
- Scored 15 points and knocked down the winning basket with 4.1 seconds left in 59-57 win at Georgia State ... Scored a big three-pointer and then the go-ahead points on a floater in the lane in the final 1:04 of Tech's 79-77 win over Georgia
- Has hit three or more triples in a game 22 times in his career, 16 times last season
- Atlanta-area native who spent his senior year of high school at Hargrave Military Academy in Virginia, after prepping at Parkview High School in Lilburn ... Consensus four-star No. 87 in the 247Sports composite rankings

11 • Baye Ndongo • F • 6-9 • 214 • Fr.

- Name pronounced "BYE n-DON-go" ... Pronounce the N with no vowel after or before
- Has yet to play this season due to a right hand injury
- Versatile, skilled and athletic forward who was rated a four-star prospect by On3, three-star by Rivals and 247Sports
- Nationally, was ranked as high as No. 120 by Rivals and No. 23 among power forwards
- Chose the Yellow Jackets over Michigan and Nebraska after originally committing to Rutgers in January
- Has a 7-foot, 2-inch wingspan ... Grew up in a soccer family, but an older sister persuaded him to trying basketball at age 14
- Played the 2022-23 season at Putnam (Conn.) Science Academy, helping lead the team to its fourth national prep school championship in five years
- Helped lead Putnam to the national prep school championship and a 38-3 record
- Averaged 8.3 points and 4.8 rebounds with three double-doubles, and shot 59.2 percent from inside the three-point arc
- Played for Senegal's U19 team in the U19 World Cup in 2021 ... Averaged 7.6 points, 6.0 rebounds, 1.9 assists, 1.3 steals and 0.9 blocks over seven games

14 • Kowacie Reeves • F • 6-7 • 202 • Jr.

- First name prnounced "ko-WAY-see" ... Answers to "WAY-see"
- Scored 15 points in each of Tech's first two games, hitting 10-of-17 shots from the floor and 4-of-9 from three-point range
- Former four- and five-star-rated recruit from Georgia who played two seasons at Florida before transferring to Georgia Tech
- Enrolled for the summer, 2023 term and has two seasons of eligibility remaining
- Helped lead Florida to appearances in the National Invitation Tournament both of his seasons in Gainesville
- Averaged 7.1 points and 2.1 rebounds in 60 appearances with 17 starts as a Gator, averaging 17.5 minutes per game across two seasons
- Posted a pair of 20-point games at UF, scoring 21 vs. Texas A&M in the 2022 SEC Tournament and adding 20 vs. Ohio
- \bullet Rivals five-star recruit and ESPN and 247 four-star prospect in 2021, rated in the top 30 overall and the No. 6 shooting guard by both Rivals and 247

23 • Ibrahima Sacko • G/F • 6-6 • 225 • Fr.

- Name pronounced "EE-bruh-HEE-muh SOCK-oh"
- Wing player who was one of the top players out of Canada in the class of 2023
- Rated a top-3 player in the country by Canadian recruiting analyst Josh Millican
- Only freshman to play for Tech so far in the regular season, averaging 12.7 minutes (scored 1 point)
- Athletic and physical player who is known for his defensive capabilities and also adept at putting the ball on the floor
- Has a wingspan of 6 feet, 9 inches and a standing reach of 8 feet, 7 inches
- Native of Guinea who came to Canada in 2022 to prep at J. Addison School in Markham, Ontario, considered the top prospect in the Ontario Scholastic Basketball Association
- Earned OSBA first-team all-star and defensive player of the year honors for coach Juevol Myles after leading the Jaguars to the OSBA semifinals
- Averaged 29 points, 11 rebounds, 4 assists, 2 blocks and 2 steals per game
- Led the Jaguars to the championship of the prestigious Beach Ball Classic in Myrtle Beach, S.C., where he was named MVP after averaging 16.5 points, 5 assists, 5 rebounds and 1.5 steals per name
- Was invited to compete in the spring at the Nike Hoops Summit in Portland to compete for the
 World team against some of the best players in the 2023 class, but did not compete due to injury

30 • Ibrahim Souare • F • 6-9 • 214 • Fr.

- Name pronounced "EE-bruh-HEEM SWAR-ay (rhymes with soiree)
- Power forward prospect from Guinea who was recruited out of Dream City Christian School in Glendale, Ariz.
- Enrolled for fall semester and eligible to play in 2023-24
- Measured 7-2 wingspan, 30-inch vertical leap ... Listed at 6-foot-7 for the FIBA 2022 U18 Championship, grown two inches since then
- Chose Tech over Oregon, Niagara and Oakland
- Averaged 11.7 points, 7.7 rebounds and 1.7 assists for Guinea in the 2022 FIBA U18 African Championship in Madagascar ... Averaged 29.3 minutes over six games

BIO UPDATES (see game-by-game stats and career highs in stat pack)

1 • Kyle Sturdivant • G • 6-3 • 195 • Sr.

- Last name pronounced "STIR-de-vunt"
- Team captain who played his fourth season at Tech after transferring from Southern California ...
 Has played in 114 games in his career, most among the Yellow Jackets
- Key off the bench in each of Tech's two wins so far, averaging 9.5 points and 4.0 assists while committing just one turnover in just shy of 50 total minutes
- Hit 2-of-4 from three and 47.1 percent from the floor overall
- Started 21 games total, 14 ACC games including tournament, and averaged 25.4 minutes in conference games
- Averaged 8.6 points per game for the season (fifth on the team) ... No. 2 on the team in assist average (3.3 per game) and 8th in the ACC in assist/turnover ratio (2.09-1) ... Shot 39.3 percent from the floor and 32.1 percent from distance
- In ACC games, averaged 9.0 points and 3.3 assists per game, hitting 39.3 percent from the floor and 30.3 percent on threes
- Started Tech's last 12 games and played the best basketball of his career over that stretch ... Averaged 12.6 points and reached double digits in nine games ... Connected on 35.1 percent (20-of-57) from three-point range, and compiled a 53-to-19 assist/turnover ratio ... Averaged nearly 33 minutes per game over that stretch
- In the ACC Tournament, averaged 12.5 points and dealt 15 assists against three turnovers
- Had 11 points and 10 assists in Tech's final home game against Louisville, becoming the first Tech player with 10 assists and a point/assist double-double since Josh Heath vs. NC State in 2017
- Scored a career-high 20 points in Tech's win at Syracuse, hitting 7-of-9 from the floor (2-of-3 3pt FG), with three assists and three steals
- Scored 18 points in 18 minutes at Notre Dame on Jan. 10, all of them after halftime ... Scored all seven Tech points in overtime in the loss ... Led the Jackets with 17 points at Louisville (5-16 FG, 2-9 3pt, 5-7 FT) with four assists in a season-high 37:40
- Started 28 games in 2021-22, including the last 20 beginning Jan. 4 at Duke ... Averaged 25.2 minutes, 7.6 points (third on Tech's team) and 2.3 assists for the season ... Team-best 73/38 assist/turnover ratio
- Played in every game off the bench his first year at Tech in 2020-21, averaging 3.5 points while posting a solid 27/17 assist/turnover ratio

0 • Lance Terry • G • 6-3 • 198 • Sr.

- Atlanta-area high school product who played three seasons at Gardner-Webb University, then transferred to Georgia Tech and enrolled for the summer term
- Recovering from a pre-season right calf injury and has yet to play
- No. 2 on the team in scoring at 10.1 points per game in 2022-23 while hitting 42.1 percent of his shots from the floor, 38.8 from three-point range (top percentage on the team) and 81.4 percent from the foul line
- Averaged 11.4 points in ACC games (No. 2 on the team), connecting on 41.3 percent from the floor, a team-high 42.1 from three-point distance and 79.4 percent from the free throw stripe
- Was a key figure both as a starter and a reserve offensively, and his best offensive games occurred in Tech's seven ACC wins (tournament win included) ... Scored a season-high 24 points in the Jackets' Jan. 4 win over No. 12 Miami, 19 in their Feb. 8 win over Notre Dame, 14 vs. Virginia Tech on Feb. 15, 17 vs. Louisville on Feb. 25, 24 at Syracuse on Feb. 28 and 17 at Boston College
- In those seven wins, averaged 17.7 points, connected on 47.3 percent of his field goals, and 52.1 percent of his threes, playing the full 40 minutes in all but the Syracuse game, in which he was subbed out with 56 seconds left when the Jackets emptied the bench
- Missed four straight ACC games (Syracuse on Jan. 21 through Louisville on Feb. 1) with a hamstring injury ... After his return (Tech's last 11 games), averaged 13.3 points per game while hitting 43.4 percent from the floor (53-of-122) and 43.3 percent from behind the arc (26-of-60) ... Scored the game-winning basket on the tip-in at the final horn against Notre Dame
- Scored 41 points in Tech's in back-to-back games against Miami (season-high 24) and Florida State (17) in early January ... Hit 14-of-28 FG, 7-11 3-point FG and 6-of-8 FT, with 11 rebounds, in those two games ... Scored nine of his points in Tech's closing 12-0 run against the Hurricanes
- Started 21 of the 29 games he played, including 15 ACC games (regular season plus tournament)
- Had the best turnover rate on the team (1.3 per 40 minutes)
- Has the most career points (892) of any player on the Tech roster
- Thirteen double-figure scoring games altogether in 2022-23, eight in ACC games
- Honorable mention All-Big South conference choice who has another of eligibility remaining after 2022-23 ... No. 2 for the Runnin' Bulldogs in scoring in 2021-22 and helped his team to 11 Big South wins, a program high as a member of that conference
- Averaged 14.3 points per game, and also averaged 3.4 rebounds, 1.2 assists and 1.0 steals per game in 2021-22 ... His 45.9-percent shooting overall ranked seventh-highest in the league for the regular season, while his 35.0-percent hit rate from beyond the arc was fifth-best
- Started all 31 games and averaged 31.4 minutes
- Posted double figures in 14 of 16 league games and eclipsed 20 points three times on the season while finishing as GWU's leading scoring in seven contests

4 • Carter Murphy • G • 6-4 • 205 • Sr.

- Came to Georgia Tech as a graduate transfer after four years at the Air Force Academy, where he graduated with a bachelor's degree in data science and is pursuing a master's degree in operations research at Tech
- Played three minutes againsgt Howard and did not score
- Saw action in 70 games over four seaons at Air Force, making eight starts and averaging 14.3 minutes ... Connected on 46.6 percent of his shots from the floor, 30.7 on threes and 85 percent from the foul line in his Falcons career, and averaged 5.0 points
- Played in 31 games as a senior, making two starts, and hit career high marks in every statistical category
- Fourth on team in scoring, averaging 7.2 points per game ... Second on team in shooting at .500 from the field and third in free throw percentage (.829)
- Averaged 15.3 points over the last seven games of the season, reaching double figures in all seven ... Scored career-high 19 points in final game at Mountain West tourney vs. UNLV

35 • Emmer Nichols • F • 6-6 • 215 • r-Fr.

- Non-scholarship player who joined the Tech program for the fall, 2022 semester ... Redshirted the 2022-23 season
- Versatile player and left-handed shooter who is skilled in all facets of the game
- No. 42-ranked player in the state of California according to Max Preps
- Played four years at Sacred Heart Preparatory School, serving two years as team captain
- Helped Sacred Heart to a pair of league championships, including a Central Coast Section title in 2021
- As a senior, led SHP to a 25-5 record overall as a senior and 14-0 mark in its league
- Earned second-team Central Coast Section WBAL all-league, first-team all-league in 2020 and 2022 (MVP and defensive player of the year in 2022)

33 • Marcos San Miguel • G • 6-4 • 190 • Fr.

- First-year non-scholarship student-athlete from Campbell High School in Smyrna
- Four-year varsity letterwinner in basketball at Campbell High School, serving as team captain three years ... Helped the Spartans to a 17-12 overall record as a senior
- Graduated from Campbell with a 4.77 weighted GPA ... Also served in IB Leadership Core Team, Human Rights Club (Vice President), Interact Service Club, Chess Club, Academic Quiz Bowl, National Honor Society, Spanish Honor Society, Campbell Fellowship
- Gold Scholar at Georgia Tech enrolled in computer science with a minor in Spanish
- Officiates youth basketball in his spare time for East Marietta Basketball, Inc. ... Founded and leads organization called Take a Charge National Fundraising Campaign, in which he seeks donations for each charge he takes in basketball games, originating to raise funds for a friend who suffered a traumatic brain injury playing football, with additional funds directed toward people in need



2023-24 SEASON STATISTICS AND RESULTS

Game Records

Record	Overall	Home	Away	Neutral
ALL GAMES	2-0	2-0	0-0	0-0
CONFERENCE	0-0	0-0	0-0	0-0
NON-CONFERENCE	2-0	2-0	0-0	0-0

Score by Periods

	_			
Team	1st	2nd	ОТ	тот
Georgia Tech	73	99	0	172
Opponents	78	69	0	147

Team Box Score

Na	Player				Tota	al	3-Poir	nt	F-Th	row		Rebo	ound	s								
NO.	Pidyer	GP-GS	MIN	AVG	FG-FGA	FG%	3FG-3FGA	3FG%	FT-FTA	FT%	OFF	DEF	тот	AVG	PF	DQ	Α	то	BLK	STL	PTS	AVG
13	KELLY, Miles	2-2	65:44	32.9	18-42	.429	5-14	.357	11-18	.611	6	5	11	5.5	4	0	5	2	0	3	52	26.0
14	REEVES, Kowacie	2-2	67:46	33.9	10-17	.588	4-9	.444	6-7	.857	4	6	10	5.0	1	0	5	3	2	4	30	15.0
12	CLAUDE, Tyzhaun	2-2	57:22	28.7	11-23	.478	1-4	.250	6-10	.600	8	8	16	8.0	5	1	6	1	0	3	29	14.5
3	COLEMAN, Dallan "Deebo"	2-0	54:05	27.0	8-12	.667	4-7	.571	4-8	.500	1	3	4	2.0	5	0	0	0	0	1	24	12.0
1	STURDIVANT, Kyle	2-0	49:51	24.9	8-17	.471	2-4	.500	1-1	1.000	1	5	6	3.0	5	0	8	1	0	1	19	9.5
24	ABRAM, Amaree	2-2	37:02	18.5	3-12	.250	1-5	.200	4-7	.571	2	4	6	3.0	2	0	5	4	1	1	11	5.5
10	DOWUONA, Ebenezer	2-0	14:16	7.1	2-3	.667	0-0	.000	0-1	.000	4	1	5	2.5	4	0	0	1	1	0	4	2.0
5	GAPARE, Tafara	2-2	25:32	12.8	1-8	.125	0-3	.000	0-0	.000	1	2	3	1.5	5	0	0	2	3	2	2	1.0
23	SACKO, Ibrahima	2-0	25:23	12.7	0-3	.000	0-1	.000	1-2	.500	2	5	7	3.5	4	0	0	3	0	1	1	0.5
4	MURPHY, Carter	1-0	02:59	3.0	0-0	.000	0-0	.000	0-0	.000	0	0	0	0.0	0	0	0	0	0	0	0	0.0
Tea	im										8	4	12					3				
Tot	tal	2	400		61-137	.445	17-47	.362	33-54	.611	37	43	80	40.0	35	1	29	20	7	16	172	86.0
Op	ponents	2	400		53-117	.453	12-43	.279	29-41	.707	22	48	70	35.0	42	2	17	32	8	10	147	73.5

Team Statistics

	GATECH	OPP
Scoring	172	147
Points per game	86.0	73.5
Scoring margin	+12.5	-
Field goals-att	61-137	53-117
Field goal pct	.445	.453
3 point fg-att	17-47	12-43
3-point FG pct	.362	.279
3-pt FG made per game	8.5	6.0
Free throws-att	33-54	29-41
Free throw pct	.611	.707
F-Throws made per game	16.5	14.5
Rebounds	80	70
Rebounds per game	40.0	35.0
Rebounding margin	+5.0	-
Assists	29	17
Assists per game	14.5	8.5
Turnovers	20	32
Turnovers per game	10.0	16.0
Turnover margin	+6.0	-
Assist/turnover ratio	1.5	0.5
Steals	16	10
Steals per game	8.0	5.0
Blocks	7	8
Blocks per game	3.5	4.0
Winning streak	2	-
Home win streak	2	-
Attendance	7216	0
Home games-Avg/Game	2-3608	0-0
Neutral site-Avg/Game	-	0-0

Team Results

Da	ite	Opponent		Score	Att.
11	L/06/2023	Ga. Southern	W	84-62	3414
11	1/09/2023	Howard	w	88-85	3802



2023-24 Georgia Tech Men's Basketball Points-rebounds-assists All games

Page 1/1 as of Nov 10, 2023

Opponent	Date	Score		1 STURDIVANT	3 COLEMAN,DA	4 MURPHY,CAR	5 GAPARE,TAF	10 DOWUONA,EB	12 CLAUDE,TYZ	13 KELLY,MILE	14 REEVES,KOW	23 SACKO,IBRA	24 ABRAM,AMAR
Ga. Southern	11/06/2023	84-62	W	8-4-6	17-0-0	DNP	2-1-0	2-4-0	10-10-3	25-5-3	15-3-3	0-4-0	5-2-2
Howard	11/09/2023	88-85	W	11-2-2	7-4-0	0-0-0	0-2-0	2-1-0	19-6-3	27-6-2	15-7-2	1-3-0	6-4-3





Page 1/1 as of Nov 10, 2023

				Tota	al	3-Pointe	ers	Free th	rows		Rebo	ound	s							
Opponent	Date	Score		FG-FGA	PCT	3FG-3FGA	PCT	FT-FTA	PCT	OFF	DEF	тот	AVG	PF	Α	то	BLK	STL	PTS	AVG
Ga. Southern	11/06/2023	84-62	W	27-60	.450	13-29	.448	17-27	.630	15	22	37	37.0	16	17	13	4	10	84	84.0
Howard	11/09/2023	88-85	W	34-77	.442	4-18	.222	16-27	.593	22	21	43	40.0	19	12	7	3	6	88	86.0
Total		172		61-137	.445	17-47	.362	33-54	.611	37	43	80	40.0	35	29	20	7	16	172	86.0
Opponents		147		53-117	.453	12-43	.279	29-41	.707	22	48	70	35.0	42	17	32	8	10	147	73.5

Georgia Tech Averages

Games Played	Points/ game	FG Pct	3FG Pct	FT Pct	Rebounds/ game	Assists/ game	Turnovers/ game	Assist/Turnover ratio	Steals/ game	Blocks/ game
2	86.0	44.5	36.2	61.1	40.0	14.5	10.0	1.5	8.0	3.5





2023-24 Georgia Tech Men's Basketball Opponents Game-by-Game All games

Page 1/1 as of Nov 10, 2023

				Tota	al	3-Point	ers	Free th	rows		Rebo	ound	s							
Opponent	Date	Score		FG-FGA	PCT	3FG-3FGA	PCT	FT-FTA	PCT	OFF	DEF	TOT	AVG	PF	Α	то	BLK	STL	PTS	AVG
Ga. Southern	11/06/2023	84-62	W	23-57	.404	6-22	.273	10-13	.769	11	22	33	33.0	23	6	18	2	5	62	62.0
Howard	11/09/2023	88-85	W	30-60	.500	6-21	.286	19-28	.679	11	26	37	35.0	19	11	14	6	5	85	73.5
Total		147		53-117	.453	12-43	.279	29-41	.707	22	48	70	35.0	42	17	32	8	10	147	73.5
Georgia Tech		172		61-137	.445	17-47	.362	33-54	.611	37	43	80	40.0	35	29	20	7	16	172	86.0

Opponents Averages

Games Played	Points/ game	FG Pct	3FG Pct	FT Pct	Rebounds/ game	Assists/ game	Turnovers/ game	Assist/Turnover ratio	Steals/ game	Blocks/ game
2	73.5	45.3	27.9	70.7	35.0	8.5	16.0	0.5	5.0	4.0





Page 1/10 **as of Nov 10, 2023**

#1 STURDIVANT, Kyle

				Tota	al	3-Pointe	ers	Free t	hrows		Rebo	und	S							
Opponent	Date	GS	MIN	FG-FGA	PCT	3FG-3FGA	PCT	FT-FTA	PCT	OFF	DEF	тот	AVG	PF	Α	то	BLK	STL	PTS	AVG
Ga. Southern	11/06/2023		27:43	3-5	.600	2-3	.667	0-0	.000	0	4	4	4.0	2	6	1	0	1	8	8.0
Howard	11/09/2023		22:08	5-12	.417	0-1	.000	1-1	1.000	1	1	2	3.0	3	2	0	0	0	11	9.5
Totals		0	49:51	8-17	.471	2-4	.500	1-1	1.000	1	5	6	3.0	5	8	1	0	1	19	9.5

Games Played	Minutes/ game	Points/ game	FG Pct	3FG Pct	FT Pct	Rebounds/ game	Assists/ game	Turnovers/ game	Assist/Turnover ratio	Steals/ game	Blocks/ game
2	24.9	9.5	47.1	50.0	100.0	3.0	4.0	0.5	8.0	0.5	0.0





Page 2/10 **as of Nov 10, 2023**

#3 COLEMAN, Dallan "Deebo"

				Tota	al	3-Pointe	ers	Free th	rows	R	ebo	unds							
Opponent	Date	GS	MIN	FG-FGA	PCT	3FG-3FGA	PCT	FT-FTA	PCT	OFF [)EF	TOT A	VG	PF /	А ТО	BLK	STL P	TS	AVG
Ga. Southern	11/06/2023		25:49	5-7	.714	3-5	.600	4-7	.571	0	0	0 (0.0	2	0 0	0	0	17	17.0
Howard	11/09/2023		28:16	3-5	.600	1-2	.500	0-1	.000	1	3	4	2.0	3	0 0	0	1	7	12.0
Totals		0	54:05	8-12	.667	4-7	.571	4-8	.500	1	3	4 2	2.0	5	0 0	0	1	24	12.0

Games Played	Minutes/ game	Points/ game	FG Pct	3FG Pct	FT Pct	Rebounds/ game	Assists/ game	Turnovers/ game	Assist/Turnover ratio	Steals/ game	Blocks/ game
2	27.0	12.0	66.7	57.1	50.0	2.0	0.0	0.0	0.0	0.5	0.0





Page 3/10 **as of Nov 10, 2023**

#4 MURPHY, Carter

				Tot	al	3-Pointe	ers	Free th	rows	Reb	ounds				
Opponent	Date	GS	MIN	FG-FGA	PCT	3FG-3FGA	PCT	FT-FTA	PCT	OFF DEI	TOT AVG	PF A TC	BLK S	TL P	TS AVG
Howard	11/09/2023		02:59	0-0	.000	0-0	.000	0-0	.000	0 0	0.0	0 0 0	0	0	0.0
Totals		0	02:59	0-0	.000	0-0	.000	0-0	.000	0 0	0.0	0 0 0	0	0	0.0

Games Played	Minutes/ game	Points/ game	FG Pct	3FG Pct	FT Pct	Rebounds/ game	Assists/ game	Turnovers/ game	Assist/Turnover ratio	Steals/ game	Blocks/ game
1	3.0	0.0	0.0	0.0	0.0	0.0	0.0	0.0	0.0	0.0	0.0





Page 4/10 as of Nov 10, 2023

#5 GAPARE, Tafara

				Tota	al	3-Pointe	ers	Free th	rows		Rebo	und	S						
Opponent	Date	GS	MIN	FG-FGA	PCT	3FG-3FGA	PCT	FT-FTA	PCT	OFF	DEF	тот	AVG	PF	A	ГΟ	BLK	STL F	TS AVG
Ga. Southern	11/06/2023	*	15:55	1-6	.167	0-1	.000	0-0	.000	1	0	1	1.0	2	0	1	3	1	2 2.0
Howard	11/09/2023	*	09:37	0-2	.000	0-2	.000	0-0	.000	0	2	2	1.5	3	0	1	0	1	0 1.0
Totals		2	25:32	1-8	.125	0-3	.000	0-0	.000	1	2	3	1.5	5	0	2	3	2	2 1.0

Games Played	Minutes/ game	Points/ game	FG Pct	3FG Pct	FT Pct	Rebounds/ game	Assists/ game	Turnovers/ game	Assist/Turnover ratio	Steals/ game	Blocks/ game
2	12.8	1.0	12.5	0.0	0.0	1.5	0.0	1.0	0.0	1.0	1.5





Page 5/10 **as of Nov 10, 2023**

#10 DOWUONA, Ebenezer

				Tot	al	3-Point	ers	Free th	rows	ı	Rebo	unds					
Opponent	Date	GS	MIN	FG-FGA	PCT	3FG-3FGA	PCT	FT-FTA	PCT	OFF	DEF	TOT AVG	PF /	4 то	BLK	STL	PTS AVG
Ga. Southern	11/06/2023		08:22	1-2	.500	0-0	.000	0-1	.000	3	1	4 4.0	3 (0 0	0	0	2 2.0
Howard	11/09/2023		05:54	1-1	1.000	0-0	.000	0-0	.000	1	0	1 2.5	1 (0 1	1	0	2 2.0
Totals		0	14:16	2-3	.667	0-0	.000	0-1	.000	4	1	5 2.5	4 (0 1	1	0	4 2.0

Games Played	Minutes/ game	Points/ game	FG Pct	3FG Pct	FT Pct	Rebounds/ game	Assists/ game	Turnovers/ game	Assist/Turnover ratio	Steals/ game	Blocks/ game
2	7.1	2.0	66.7	0.0	0.0	2.5	0.0	0.5	0.0	0.0	0.5





Page 6/10 **as of Nov 10, 2023**

#12 CLAUDE, Tyzhaun

				Tota	al	3-Pointe	ers	Free th	rows	R	ebo	unds							
Opponent	Date	GS	MIN	FG-FGA	PCT	3FG-3FGA	PCT	FT-FTA	PCT	OFF D	EF	TOT A	AVG	PF	A TO) BLK	STL P1	SA	.VG
Ga. Southern	11/06/2023	*	29:50	3-8	.375	0-2	.000	4-6	.667	5	5	10 1	L0.0	0	3 0	0	2 1	0 1	.0.0
Howard	11/09/2023	*	27:32	8-15	.533	1-2	.500	2-4	.500	3	3	6	8.0	5	3 1	. 0	1 1	9 1	.4.5
Totals		2	57:22	11-23	.478	1-4	.250	6-10	.600	8	8	16	8.0	5	6 1	. 0	3 2	9 1	4.5

Games Played	Minutes/ game	Points/ game	FG Pct	3FG Pct	FT Pct	Rebounds/ game	Assists/ game	Turnovers/ game	Assist/Turnover ratio	Steals/ game	Blocks/ game
2	28.7	14.5	47.8	25.0	60.0	8.0	3.0	0.5	6.0	1.5	0.0





Page 7/10 **as of Nov 10, 2023**

#13 KELLY, Miles

				Tota	al	3-Pointe	ers	Free th	rows	Re	ebou	unds							
Opponent	Date	GS	MIN	FG-FGA	PCT	3FG-3FGA	PCT	FT-FTA	PCT	OFF D	EF 1	TOT A	AVG	PF	A٦	ΓO BLI	K ST	L PT	S AVG
Ga. Southern	11/06/2023	*	30:29	9-18	.500	4-9	.444	3-5	.600	2	3	5	5.0	3	3	2 () 2	2 25	25.0
Howard	11/09/2023	*	35:15	9-24	.375	1-5	.200	8-13	.615	4	2	6	5.5	1	2	0 () [1 27	26.0
Totals		2	65:44	18-42	.429	5-14	.357	11-18	.611	6	5	11	5.5	4	5	2 () 3	3 52	26.0

Games Played	Minutes/ game	Points/ game	FG Pct	3FG Pct	FT Pct	Rebounds/ game	Assists/ game	Turnovers/ game	Assist/Turnover ratio	Steals/ game	Blocks/ game
2	32.9	26.0	42.9	35.7	61.1	5.5	2.5	1.0	2.5	1.5	0.0





Page 8/10 **as of Nov 10, 2023**

#14 REEVES, Kowacie

				Tota	al	3-Pointe	ers	Free ti	ırows	Re	bound	s						
Opponent	Date	GS	MIN	FG-FGA	PCT	3FG-3FGA	PCT	FT-FTA	PCT	OFF D	EF TO	AVG	PF A	A TO	BLK	STL	PTS	AVG
Ga. Southern	11/06/2023	*	32:42	4-7	.571	3-5	.600	4-4	1.000	1	2 3	3.0	1	3 2	1	3	15	15.0
Howard	11/09/2023	*	35:04	6-10	.600	1-4	.250	2-3	.667	3	4 7	5.0	0	2 1	1	1	15	15.0
Totals		2	67:46	10-17	.588	4-9	.444	6-7	.857	4	6 10	5.0	1	5 3	2	4	30	15.0

Games Played	Minutes/ game	Points/ game	FG Pct	3FG Pct	FT Pct	Rebounds/ game	Assists/ game	Turnovers/ game	Assist/Turnover ratio	Steals/ game	Blocks/ game
2	33.9	15.0	58.8	44.4	85.7	5.0	2.5	1.5	1.7	2.0	1.0





Page 9/10 **as of Nov 10, 2023**

#23 SACKO, Ibrahima

				Tota	al	3-Point	ers	Free th	rows	R	Rebo	und	5						
Opponent	Date	GS	MIN	FG-FGA	PCT	3FG-3FGA	PCT	FT-FTA	PCT	OFF I	DEF	тот	AVG	PF	ΑI	TO E	3LK S	STL	PTS AVG
Ga. Southern	11/06/2023		12:31	0-3	.000	0-1	.000	0-0	.000	2	2	4	4.0	2	0	2	0	1	0.0
Howard	11/09/2023		12:52	0-0	.000	0-0	.000	1-2	.500	0	3	3	3.5	2	0	1	0	0	1 0.5
Totals		0	25:23	0-3	.000	0-1	.000	1-2	.500	2	5	7	3.5	4	0	3	0	1	1 0.5

Games Played	Minutes/ game	Points/ game	FG Pct	3FG Pct	FT Pct	Rebounds/ game	Assists/ game	Turnovers/ game	Assist/Turnover ratio	Steals/ game	Blocks/ game
2	12.7	0.5	0.0	0.0	50.0	3.5	0.0	1.5	0.0	0.5	0.0





Page 10/10 **as of Nov 10, 2023**

#24 ABRAM, Amaree

				Tota	al	3-Point	ers	Free th	rows	I	Rebo	und	5						
Opponent	Date	GS	MIN	FG-FGA	PCT	3FG-3FGA	PCT	FT-FTA	PCT	OFF	DEF	тот	AVG	PF	Αī	го в	LK S	TL	PTS AVG
Ga. Southern	11/06/2023	*	16:39	1-4	.250	1-3	.333	2-4	.500	0	2	2	2.0	1	2	3	0	0	5 5.0
Howard	11/09/2023	*	20:23	2-8	.250	0-2	.000	2-3	.667	2	2	4	3.0	1	3	1	1	1	6 5.5
Totals		2	37:02	3-12	.250	1-5	.200	4-7	.571	2	4	6	3.0	2	5	4	1	1	11 5.5

Games Played	Minutes/ game	Points/ game	FG Pct	3FG Pct	FT Pct	Rebounds/ game	Assists/ game	Turnovers/ game	Assist/Turnover ratio	Steals/ game	Blocks/ game
2	18.5	5.5	25.0	20.0	57.1	3.0	2.5	2.0	1.3	0.5	0.5





2023-24 Georgia Tech Men's Basketball Player Highs Analysis All games

Page 1/3 as of Nov 10, 2023

Georgia Tech - Individual Game Highs

Georgia Tech - Individual Game Highs			
POINTS	27		Miles Kelly vs Howard (11/09/2023)
	25		Miles Kelly vs Ga. Southern (11/06/2023)
	19		Tyzhaun Claude vs Howard (11/09/2023)
	17		Dallan "Deebo" Coleman vs Ga. Southern (11/06/2023)
	15		Kowacie Reeves vs Howard (11/09/2023)
	15		Kowacie Reeves vs Ga. Southern (11/06/2023)
FIELD GOALS MADE	9		Miles Kelly vs Howard (11/09/2023)
	9		Miles Kelly vs Ga. Southern (11/06/2023)
FIELD GOAL ATTEMPTS	24		Miles Kelly vs Howard (11/09/2023)
	18		Miles Kelly vs Ga. Southern (11/06/2023)
FIELD GOAL PERCENTAGE (min 5 made)	.714	(5-7)	Dallan "Deebo" Coleman vs Ga. Southern (11/06/2023)
·	.600	(6-10)	Kowacie Reeves vs Howard (11/09/2023)
3 PT FG MADE	4	, ,	Miles Kelly vs Ga. Southern (11/06/2023)
	3		Dallan "Deebo" Coleman vs Ga. Southern (11/06/2023)
	3		Kowacie Reeves vs Ga. Southern (11/06/2023)
3 PT FG ATTEMPTS	9		Miles Kelly vs Ga. Southern (11/06/2023)
	5		Miles Kelly vs Howard (11/09/2023)
	5		Dallan "Deebo" Coleman vs Ga. Southern (11/06/2023)
	5		Kowacie Reeves vs Ga. Southern (11/06/2023)
3 PT FG PERCENTAGE (min 2 made)	.667	(2-3)	Kyle Sturdivant vs Ga. Southern (11/06/2023)
3111 GT ENCENTAGE (IIIII 2 IIIdae)	.600	(3-5)	Dallan "Deebo" Coleman vs Ga. Southern (11/06/2023)
	.600	(3-5)	Kowacie Reeves vs Ga. Southern (11/06/2023)
FREE THROWS MADE	8	(3 3)	Miles Kelly vs Howard (11/09/2023)
TREE THROWS PIADE	4		Dallan "Deebo" Coleman vs Ga. Southern (11/06/2023)
	4		Kowacie Reeves vs Ga. Southern (11/06/2023)
	4		Tyzhaun Claude vs Ga. Southern (11/06/2023)
FREE THROW ATTEMPTS	13		Miles Kelly vs Howard (11/09/2023)
TREE THROW ATTEMPTS	7		Dallan "Deebo" Coleman vs Ga. Southern (11/06/2023)
FREE THROW PERCENTAGE (min 3 made)	1.000	(4-4)	Kowacie Reeves vs Ga. Southern (11/06/2023)
TREE THROW PERCENTAGE (IIIII 3 IIIade)	.667	(4-4)	Tyzhaun Claude vs Ga. Southern (11/06/2023)
REBOUNDS	10	(+ 0)	Tyzhaun Claude vs Ga. Southern (11/06/2023)
REBOUNDS	7		Kowacie Reeves vs Howard (11/09/2023)
ASSISTS	6		Kyle Sturdivant vs Ga. Southern (11/06/2023)
M331313	3		Tyzhaun Claude vs Howard (11/09/2023)
	3		Amaree Abram vs Howard (11/09/2023)
) 2		Miles Kelly vs Ga. Southern (11/06/2023)
	3		Kowacie Reeves vs Ga. Southern (11/06/2023)
	3		Tyzhaun Claude vs Ga. Southern (11/06/2023)
STEALS	3		Kowacie Reeves vs Ga. Southern (11/06/2023)
STEALS	2		Miles Kelly vs Ga. Southern (11/06/2023)
	2		
BLOCKED SHOTS			Tyzhaun Claude vs Ga. Southern (11/06/2023)
BLOCKED SHOTS	3		Tafara Gapare vs Ga. Southern (11/06/2023) Amaree Abram vs Howard (11/09/2023)
	1		
	1		Ebenezer Downona vs Howard (11/09/2023)
	1		Kowacie Reeves vs Howard (11/09/2023)
TURNOVERS	1		Kowacie Reeves vs Ga. Southern (11/06/2023)
TURNOVERS	3		Amaree Abram vs Ga. Southern (11/06/2023)
	2		Miles Kelly vs Ga. Southern (11/06/2023)
	2		Kowacie Reeves vs Ga. Southern (11/06/2023)
	2		Ibrahima Sacko vs Ga. Southern (11/06/2023)





2023-24 Georgia Tech Men's Basketball Player Highs Analysis All games

Page 3/3 as of Nov 10, 2023

Opponent - Individual Game Highs

Opponent - Individual Game Highs			
POINTS	22		Shy Odom vs Howard (11/09/2023)
	18		Joshua Strong vs Howard (11/09/2023)
	17		Bryce Harris vs Howard (11/09/2023)
	17		Jamar Franklin vs Ga. Southern (11/06/2023)
	10		Tyren Moore vs Ga. Southern (11/06/2023)
FIELD GOALS MADE	9		Shy Odom vs Howard (11/09/2023)
	7		Bryce Harris vs Howard (11/09/2023)
FIELD GOAL ATTEMPTS	17		Shy Odom vs Howard (11/09/2023)
	13		Marcus Dockery vs Howard (11/09/2023)
	13		Jamar Franklin vs Ga. Southern (11/06/2023)
FIELD GOAL PERCENTAGE (min 5 made)	.636	(7-11)	Bryce Harris vs Howard (11/09/2023)
,	.625	(5-8)	Joshua Strong vs Howard (11/09/2023)
3 PT FG MADE	3	(5 5)	Joshua Strong vs Howard (11/09/2023)
	2		Tyren Moore vs Ga. Southern (11/06/2023)
	2		Carlos Curry vs Ga. Southern (11/06/2023)
3 PT FG ATTEMPTS	8		Marcus Dockery vs Howard (11/09/2023)
31110 ATTEMITIS	5		Joshua Strong vs Howard (11/09/2023)
	5		Tyren Moore vs Ga. Southern (11/06/2023)
	5		Malik Tidwell vs Ga. Southern (11/06/2023)
3 PT FG PERCENTAGE (min 2 made)	1.000	(2-2)	Carlos Curry vs Ga. Southern (11/06/2023)
STITUTERCENTAGE (IIIII 2 IIIaue)	.600	(3-5)	Joshua Strong vs Howard (11/09/2023)
FREE THROWS MADE	5	(3-3)	Joshua Strong vs Howard (11/09/2023)
FREE THROWS MADE	4		Shy Odom vs Howard (11/09/2023)
	4		Isiah Warfield vs Howard (11/09/2023)
	4		Jamar Franklin vs Ga. Southern (11/06/2023)
EDEC TUDOW ATTEMETS			+
FREE THROW ATTEMPTS	7		Joshua Strong vs Howard (11/09/2023)
	6		Bryce Harris vs Howard (11/09/2023)
EDEC TUDOW DEDCENTAGE (win 2 mode)	1,000	(4.4)	Shy Odom vs Howard (11/09/2023)
FREE THROW PERCENTAGE (min 3 made)	1.000	(4-4)	Jamar Franklin vs Ga. Southern (11/06/2023)
DEDOUBLE	.800	(4-5)	Isiah Warfield vs Howard (11/09/2023)
REBOUNDS	8		Bryce Harris vs Howard (11/09/2023)
	7		Shy Odom vs Howard (11/09/2023)
ACCIOTO	7		Isiah Warfield vs Howard (11/09/2023)
ASSISTS	4		Marcus Dockery vs Howard (11/09/2023)
	4		Shy Odom vs Howard (11/09/2023)
	4		Malik Tidwell vs Ga. Southern (11/06/2023)
STEALS	2		Isiah Warfield vs Howard (11/09/2023)
	1		Jordan Hairston vs Howard (11/09/2023)
	1		Shy Odom vs Howard (11/09/2023)
	1		Miles Stewart vs Howard (11/09/2023)
	1		Tyren Moore vs Ga. Southern (11/06/2023)
	1		Nate Brafford vs Ga. Southern (11/06/2023)
	1		Malik Tidwell vs Ga. Southern (11/06/2023)
	1		Jamar Franklin vs Ga. Southern (11/06/2023)
	1		Cam Bryant vs Ga. Southern (11/06/2023)
BLOCKED SHOTS	3		Bryce Harris vs Howard (11/09/2023)
	3		Shy Odom vs Howard (11/09/2023)
TURNOVERS	5		Cam Bryant vs Ga. Southern (11/06/2023)
	3		Shy Odom vs Howard (11/09/2023)
	3		Isiah Warfield vs Howard (11/09/2023)
	3		Tyren Moore vs Ga. Southern (11/06/2023)
	3		Carlos Curry vs Ga. Southern (11/06/2023)
FOULS	5		Bryce Harris vs Howard (11/09/2023)
	5		Dom Campbell vs Howard (11/09/2023)





Page 1/4 as of Nov 10, 2023

Georgia Tech - Game Highs

88		Howard (11/09/2023)
84		Ga. Southern (11/06/2023)
34		Howard (11/09/2023)
27		Ga. Southern (11/06/2023)
77		Howard (11/09/2023)
60		Ga. Southern (11/06/2023)
.450	(27-60)	Ga. Southern (11/06/2023)
.442	(34-77)	Howard (11/09/2023)
13		Ga. Southern (11/06/2023)
4		Howard (11/09/2023)
29		Ga. Southern (11/06/2023)
18		Howard (11/09/2023)
.448	(13-29)	Ga. Southern (11/06/2023)
.222	(4-18)	Howard (11/09/2023)
17		Ga. Southern (11/06/2023)
16		Howard (11/09/2023)
27		Howard (11/09/2023)
27		Ga. Southern (11/06/2023)
.630	(17-27)	Ga. Southern (11/06/2023)
.593	(16-27)	Howard (11/09/2023)
43		Howard (11/09/2023)
37		Ga. Southern (11/06/2023)
		Ga. Southern (11/06/2023)
12		Howard (11/09/2023)
10		Ga. Southern (11/06/2023)
6		Howard (11/09/2023)
4		Ga. Southern (11/06/2023)
3		Howard (11/09/2023)
13		Ga. Southern (11/06/2023)
		Howard (11/09/2023)
19		Howard (11/09/2023)
16		Ga. Southern (11/06/2023)
	27 77 60 .450 .442 13 4 29 18 .448 .222 17 16 27 27 .630 .593 43 37 17 12 10 6 4 3 13 7 19	84 34 27 77 60 .450 (27-60) .442 (34-77) 13 4 29 18 .448 (13-29) .222 (4-18) 17 16 27 27 .630 (17-27) .593 (16-27) 43 37 17 12 10 6 4 3 13 7 19





Page 2/4 as of Nov 10, 2023

Opponent - Game Highs

Company	Opponent - Game Highs			
FIELD GOALS MADE	POINTS	85		Howard (11/09/2023)
Proceedings		62		Ga. Southern (11/06/2023)
FIELD GOAL ATTEMPTS	FIELD GOALS MADE	30		Howard (11/09/2023)
S7 Ga. Southern (11/06/2023)		23		Ga. Southern (11/06/2023)
Solution Field Goal Percentage Field Goal Percentag	FIELD GOAL ATTEMPTS	60		Howard (11/09/2023)
A04 (23-57) Ga. Southern (11/06/2023)		57		Ga. Southern (11/06/2023)
BTFG MADE	FIELD GOAL PERCENTAGE	.500	(30-60)	Howard (11/09/2023)
Ga. Southern (11/06/2023) Ga. Southern (11/06/2023) Ga. Southern (11/06/2023) Howard (11/09/2023) Howard (11/09/2023) Howard (11/09/2023) Howard (11/09/2023) Ga. Southern (11/06/2023) Ga. Southern (11/06/2023) Howard (11/09/2023) Ga. Southern (11/06/2023) Ga. Southern (11/09/2023) Ga. Southern (11/09/2023) Ga. Southern (11/06/2023) Ga		.404	(23-57)	Ga. Southern (11/06/2023)
3 PT FG ATTEMPTS	3 PT FG MADE	6		Howard (11/09/2023)
21		6		Ga. Southern (11/06/2023)
3 PT FG PERCENTAGE .286	3 PT FG ATTEMPTS	22		Ga. Southern (11/06/2023)
Color Colo		21		Howard (11/09/2023)
FREE THROWS MADE	3 PT FG PERCENTAGE	.286	(6-21)	Howard (11/09/2023)
10 Ga. Southern (11/06/2023)		.273	(6-22)	Ga. Southern (11/06/2023)
FREE THROW ATTEMPTS	FREE THROWS MADE	19		Howard (11/09/2023)
13 Ga. Southern (11/06/2023)		10		Ga. Southern (11/06/2023)
TREE THROW PERCENTAGE	FREE THROW ATTEMPTS	28		Howard (11/09/2023)
19-28 Howard (11/09/2023) REBOUNDS 37		13		Ga. Southern (11/06/2023)
REBOUNDS 37 Howard (11/09/2023) Ga. Southern (11/06/2023) Ga. Southern (11/06/2023) ASSISTS 11 Howard (11/09/2023) Ga. Southern (11/06/2023) Ga. Southern (11/06/2023) STEALS 5 Howard (11/09/2023) Ga. Southern (11/06/2023) Ga. Southern (11/06/2023) TURNOVERS 18 Ga. Southern (11/06/2023) TURNOVERS 18 Ga. Southern (11/06/2023) Howard (11/09/2023) Howard (11/09/2023) FOULS 23 Ga. Southern (11/06/2023)	FREE THROW PERCENTAGE	.769	(10-13)	Ga. Southern (11/06/2023)
33 Ga. Southern (11/06/2023)		.679	(19-28)	Howard (11/09/2023)
ASSISTS 11	REBOUNDS	37		Howard (11/09/2023)
6 Ga. Southern (11/06/2023) STEALS 5 Howard (11/09/2023) 5 Ga. Southern (11/06/2023) BLOCKED SHOTS 6 Howard (11/09/2023) 2 Ga. Southern (11/06/2023) TURNOVERS 18 Ga. Southern (11/06/2023) 14 Howard (11/09/2023) FOULS 23 Ga. Southern (11/06/2023)		33		Ga. Southern (11/06/2023)
STEALS 5 Howard (11/09/2023) 5 Ga. Southern (11/06/2023) BLOCKED SHOTS 6 Howard (11/09/2023) 6 Ga. Southern (11/06/2023) 7 Ga. Southern (11/06/2023) 8 Ga. Southern (11/06/2023) 9 Howard (11/09/2023) 10 Ga. Southern (11/06/2023)	ASSISTS	11		Howard (11/09/2023)
5 Ga. Southern (11/06/2023) BLOCKED SHOTS 6 Howard (11/09/2023) 2 Ga. Southern (11/06/2023) TURNOVERS 18 Ga. Southern (11/06/2023) TURNOVERS 14 Howard (11/09/2023) FOULS 23 Ga. Southern (11/06/2023)		6		Ga. Southern (11/06/2023)
BLOCKED SHOTS 6 Howard (11/09/2023) 2 Ga. Southern (11/06/2023) TURNOVERS 18 Ga. Southern (11/06/2023) 14 Howard (11/09/2023) FOULS 23 Ga. Southern (11/06/2023)	STEALS	5		Howard (11/09/2023)
2 Ga. Southern (11/06/2023) TURNOVERS 18 Ga. Southern (11/06/2023) Howard (11/09/2023) FOULS 23 Ga. Southern (11/06/2023)		5		Ga. Southern (11/06/2023)
TURNOVERS 18 Ga. Southern (11/06/2023) 14 Howard (11/09/2023) FOULS 23 Ga. Southern (11/06/2023)	BLOCKED SHOTS	6		Howard (11/09/2023)
14 Howard (11/09/2023) FOULS 23 Ga. Southern (11/06/2023)		2		Ga. Southern (11/06/2023)
FOULS 23 Ga. Southern (11/06/2023)	TURNOVERS	18		Ga. Southern (11/06/2023)
		14		Howard (11/09/2023)
19 Howard (11/09/2023)	FOULS	23		Ga. Southern (11/06/2023)
		19		Howard (11/09/2023)





Page 3/4 as of Nov 10, 2023

Georgia Tech - Game Lows

Georgia Tech - Game Lows			
POINTS	84		Ga. Southern (11/06/2023)
	88		Howard (11/09/2023)
FIELD GOALS MADE	27		Ga. Southern (11/06/2023)
	34		Howard (11/09/2023)
FIELD GOAL ATTEMPTS	60		Ga. Southern (11/06/2023)
	77		Howard (11/09/2023)
FIELD GOAL PERCENTAGE	.442	(34-77)	Howard (11/09/2023)
	.450	(27-60)	Ga. Southern (11/06/2023)
3 PT FG MADE	4		Howard (11/09/2023)
	13		Ga. Southern (11/06/2023)
3 PT FG ATTEMPTS	18		Howard (11/09/2023)
	29		Ga. Southern (11/06/2023)
3 PT FG PERCENTAGE	.222	(4-18)	Howard (11/09/2023)
	.448	(13-29)	Ga. Southern (11/06/2023)
FREE THROWS MADE	16		Howard (11/09/2023)
	17		Ga. Southern (11/06/2023)
FREE THROW ATTEMPTS	27		Howard (11/09/2023)
	27		Ga. Southern (11/06/2023)
FREE THROW PERCENTAGE	.593	(16-27)	Howard (11/09/2023)
	.630	(17-27)	Ga. Southern (11/06/2023)
REBOUNDS	37		Ga. Southern (11/06/2023)
	43		Howard (11/09/2023)
ASSISTS	12		Howard (11/09/2023)
	17		Ga. Southern (11/06/2023)
STEALS	6		Howard (11/09/2023)
	10		Ga. Southern (11/06/2023)
BLOCKED SHOTS	3		Howard (11/09/2023)
	4		Ga. Southern (11/06/2023)
TURNOVERS	7		Howard (11/09/2023)
	13		Ga. Southern (11/06/2023)
FOULS	16		Ga. Southern (11/06/2023)
	19		Howard (11/09/2023)





Page 4/4 as of Nov 10, 2023

Opponent - Game Lows

Opponent - Game Lows			
POINTS	62		Ga. Southern (11/06/2023)
	85		Howard (11/09/2023)
FIELD GOALS MADE	23		Ga. Southern (11/06/2023)
	30		Howard (11/09/2023)
FIELD GOAL ATTEMPTS	57		Ga. Southern (11/06/2023)
	60		Howard (11/09/2023)
FIELD GOAL PERCENTAGE	.404	(23-57)	Ga. Southern (11/06/2023)
	.500	(30-60)	Howard (11/09/2023)
3 PT FG MADE	6		Howard (11/09/2023)
	6		Ga. Southern (11/06/2023)
3 PT FG ATTEMPTS	21		Howard (11/09/2023)
	22		Ga. Southern (11/06/2023)
3 PT FG PERCENTAGE	.273	(6-22)	Ga. Southern (11/06/2023)
	.286	(6-21)	Howard (11/09/2023)
FREE THROWS MADE	10		Ga. Southern (11/06/2023)
	19		Howard (11/09/2023)
FREE THROW ATTEMPTS	13		Ga. Southern (11/06/2023)
	28		Howard (11/09/2023)
FREE THROW PERCENTAGE	.679	(19-28)	Howard (11/09/2023)
	.769	(10-13)	Ga. Southern (11/06/2023)
REBOUNDS	33		Ga. Southern (11/06/2023)
	37		Howard (11/09/2023)
ASSISTS	6		Ga. Southern (11/06/2023)
	11		Howard (11/09/2023)
STEALS	5		Howard (11/09/2023)
	5		Ga. Southern (11/06/2023)
BLOCKED SHOTS	2		Ga. Southern (11/06/2023)
	6		Howard (11/09/2023)
TURNOVERS	14		Howard (11/09/2023)
	18		Ga. Southern (11/06/2023)
FOULS	19		Howard (11/09/2023)
	23		Ga. Southern (11/06/2023)





ABRAM, Amaree

				Field G	oals	3-Point		F-Throws		Rebounds									Scoring	
SEASON	TEAM	GP-GS	MIN/AVG	FG-FGA	FG%	3FG-3FGA	3FG%	FT-FTA	FT%	OFF	DEF	тот	AVG	PF-FO	Α	то	BLK	STL	PTS	AVG
2022-23	ОМ	33-22	694/21.0	104-258	.403	39-107	.364	18-27	.667	8	58	66	2.0	63-1	66	59	4	22	265	8.0
2023-24	GaTech	2-2	37/18.5	3-12	.250	1-5	.200	4-7	.571	2	4	6	3.0	2-0	5	4	1	1	11	5.5
TOTAL FO	R GaTech	2-2	37/18.5	3-12	.250	1-5	.200	4-7	.571	2	4	6	3.0	2-0	5	4	1	1	11	5.5
TO	TOTAL		731/20.9	107-270	.396	40-112	.357	22-34	.647	10	62	72	2.1	65-1	71	63	5	23	276	7.9

Single Game Highs

Single Gaine High		
Statistic	Value	
Points	26	vs Stanford 11/24/22
Rebounds	5	vs Chattanooga 11/15/22, at South Carolina 01/17/23
Assists	5	vs Georgia 01/14/23, vs Oklahoma 11/27/22
Steals	3	vs UT Martin 11/18/22
Blocks	1	5 times
FG Made	12	vs Stanford 11/24/22
FG Attempts	18	vs Stanford 11/24/22
3FG Made	5	vs South Carolina 03/08/23
3FG Attempts	8	vs LSU 02/25/23, vs South Carolina 03/08/23
FT Made	4	vs Siena 11/25/22
FT Attempts	4	at South Carolina 01/17/23, vs Siena 11/25/22, vs Ga. Southern 11/06/23

CLAUDE, Tyzhaun

				Field Goals		3-Poir	3-Point		F-Throws		Rebounds								Sco	ring
SEASON	TEAM	GP-GS	MIN/AVG	FG-FGA	FG%	3FG-3FGA	3FG%	FT-FTA	FT%	OFF	DEF	TOT	AVG	PF-FO	Α	то	BLK	STL	PTS	AVG
2019-20	More	30-19	658/21.9	120-201	.597	0-0	.000	45-90	.500	73	119	192	6.4	65-1	16	44	18	16	285	9.5
2021-22	More	9-0	62/6.9	12-25	.480	0-0	.000	7-11	.636	6	10	16	1.8	6-0	5	10	3	2	31	3.4
2022-23	WCU	31-28	818/26.4	174-333	.523	2-6	.333	126-175	.720	98	168	266	8.6	75-1	16	65	28	12	476	15.4
2023-24	GaTech	2-2	57/28.7	11-23	.478	1-4	.250	6-10	.600	8	8	16	8.0	5-1	6	1	0	3	29	14.5
TOTAL FOR GaTech		2-2	57/28.7	11-23	.478	1-4	.250	6-10	.600	8	8	16	8.0	5-1	6	1	0	3	29	14.5
тот	AL	72-49	1595/22.2	317-582	.545	3-10	.300	184-286	.643	185	305	490	6.8	151-3	43	120	49	33	821	11.4

Single Gaine right	,	
Statistic	Value	
Points	24	vs Samford 02/01/23
Rebounds	17	at The Citadel 01/14/23
Assists	3	vs Ga. Southern 11/06/23, vs Howard 11/09/23
Steals	2	8 times
Blocks	3	vs Tennessee Tech 01/04/20, vs Wofford 01/18/23
FG Made	11	vs Eastern Ky. 02/13/20
FG Attempts	17	vs Lindenwood 11/20/22
3FG Made	1	vs UNC Greensboro 12/29/22, at ETSU 01/04/23, vs Howard 11/09/23
3FG Attempts	2	vs Ga. Southern 11/06/23, vs Howard 11/09/23
FT Made	11	at Tennessee Tech 12/17/22
FT Attempts	14	at Tennessee Tech 12/17/22



COLEMAN, Dallan "deebo"

				Field G	oals	3-Point		F-Throws		Rebounds									Scoring	
SEASON	TEAM	GP-GS	MIN/AVG	FG-FGA	FG%	3FG-3FGA	3FG%	FT-FTA	FT%	OFF	DEF	TOT	AVG	PF-FO	Α	то	BLK	STL	PTS	AVG
2021-22	GaTech	31-5	734/23.7	63-161	.391	43-104	.413	23-32	.719	12	46	58	1.9	70-1	19	21	3	28	192	6.2
2022-23	GaTech	33-31	1031/31.3	103-274	.376	57-175	.326	51-74	.689	14	83	97	2.9	73-0	44	39	10	26	314	9.5
2023-24	GaTech	2-0	54/27.0	8-12	.667	4-7	.571	4-8	.500	1	3	4	2.0	5-0	0	0	0	1	24	12.0
ТОТ	AL	66-36	1820/27.6	174-447	.389	104-286	.364	78-114	.684	27	132	159	2.4	148-1	63	60	13	55	530	8.0

Single Game Highs

Statistic	Value	
Points		vs Virginia Tech 02/15/23
Rebounds		vs Pittsburgh 03/08/23
Assists	8	at Syracuse 02/28/23
Steals	4	vs Florida Tech 02/18/23
Blocks	2	vs Duke 01/28/23, vs Louisville 02/25/23
FG Made	6	4 times
FG Attempts	14	at Syracuse 02/28/23, vs Pittsburgh 03/08/23
3FG Made	5	vs Lamar University 11/15/21, vs Syracuse 01/21/23
3FG Attempts	12	at Syracuse 02/28/23
FT Made	9	at Georgia St. 11/12/22
FT Attempts	13	at Georgia St. 11/12/22

DOWUONA, Ebenezer

				Field G	ioals	3-Poi	nt	F-Thr	ows		Rebo	unds							Sco	ring
SEASON	TEAM	GP-GS	MIN/AVG	FG-FGA	FG%	3FG-3FGA	3FG%	FT-FTA	FT%	OFF	DEF	TOT	AVG	PF-FO	A	то	BLK	STL	PTS	AVG
2020-21	NCSU	9-0	48/5.3	2-8	.250	0-0	.000	1-2	.500	2	6	8	0.9	8-0	0	1	2	0	5	0.6
2021-22	NCSU	31-27	752/24.3	52-93	.559	0-0	.000	24-36	.667	63	63	126	4.1	98-7	6	15	54	12	128	4.1
2022-23	NCSU	30-3	327/10.9	21-46	.457	0-0	.000	9-17	.529	22	36	58	1.9	53-0	1	6	26	5	51	1.7
2023-24	GaTech	2-0	14/7.1	2-3	.667	0-0	.000	0-1	.000	4	1	5	2.5	4-0	0	1	1	0	4	2.0
TOTAL FO	R GaTech	2-0	14/7.1	2-3	.667	0-0	.000	0-1	.000	4	1	5	2.5	4-0	0	1	1	0	4	2.0
ТОТ	AL	72-30	1142/15.9	77-150	.513	0-0	.000	34-56	.607	91	106	197	2.7	163-7	7	23	83	17	188	2.6

Single dame ing		
Statistic	Value	
Points	11	vs Virginia Tech 03/08/23
Rebounds	9	vs Bucknell 11/09/21, at Duke 01/15/22
Assists	2	vs Boston College 02/23/22
Steals	3	vs Oklahoma St. 11/17/21
Blocks	8	vs Nebraska 12/01/21
FG Made	5	vs Louisiana Tech 11/27/21, at Duke 01/15/22, vs Virginia Tech 03/08/23
FG Attempts	11	at Duke 01/15/22
FT Made	4	vs Colgate 11/13/21, at Miami (FL) 12/29/21
FT Attempts	6	vs Colgate 11/13/21





GAPARE, Tafara

				Field G	ioals	3-Poi	F-Thr	ows		Rebo	unds	5						Sco	ring	
SEASON	TEAM	GP-GS	MIN/AVG	FG-FGA	FG%	3FG-3FGA	3FG%	FT-FTA	FT%	OFF	DEF	тот	AVG	PF-FO	Α	то	BLK	STL	PTS	AVG
2022-23	UMass	30-0	372/12.4	34-109	.312	12-45	.267	23-40	.575	15	48	63	2.1	39-0	8	33	20	14	103	3.4
2023-24	GaTech	2-2	26/12.8	1-8	.125	0-3	.000	0-0	.000	1	2	3	1.5	5-0	0	2	3	2	2	1.0
TOTAL FO	R GaTech	2-2	26/12.8	1-8	.125	0-3	.000	0-0	.000	1	2	3	1.5	5-0	0	2	3	2	2	1.0
TOT	AL	32-2	397/12.4	35-117	.299	12-48	.250	23-40	.575	16	50	66	2.1	44-0	8	35	23	16	105	3.3

Single Game Highs

Single Gaine Highs		
Statistic	Value	
Points	15	vs UAlbany 12/05/22
Rebounds	7	vs Dartmouth 12/20/22, at Rhode Island 02/18/23
Assists	2	vs Dartmouth 12/20/22, vs Saint Louis 01/04/23
Steals	5	vs UAlbany 12/05/22
Blocks	5	vs Saint Louis 01/04/23
FG Made	6	vs UAlbany 12/05/22
FG Attempts	10	vs UAlbany 12/05/22, vs Hofstra 12/11/22
3FG Made	2	at Harvard 12/02/22, vs Hofstra 12/11/22, at Rhode Island 02/18/23
3FG Attempts	4	at George Mason 02/01/23, at Rhode Island 02/18/23
FT Made	5	vs Saint Louis 01/04/23
FT Attempts	8	vs Saint Louis 01/04/23

KELLY, Miles

,																				
				Field G	oals	3-Poir	nt	F-Thr	ows		Rebo	unds	3						Sco	ring
SEASON	TEAM	GP-GS	MIN/AVG	FG-FGA	FG%	3FG-3FGA	3FG%	FT-FTA	FT%	OFF	DEF	TOT	AVG	PF-FO	Α	TO	BLK	STL	PTS	AVG
2021-22	GaTech	30-1	434/14.5	48-118	.407	26-75	.347	13-18	.722	7	36	43	1.4	30-0	15	19	3	15	135	4.5
2022-23	GaTech	33-27	1070/32.4	167-407	.410	89-235	.379	53-59	.898	10	102	112	3.4	71-0	43	49	2	24	476	14.4
2023-24	GaTech	2-2	66/32.9	18-42	.429	5-14	.357	11-18	.611	6	5	11	5.5	4-0	5	2	0	3	52	26.0
TOT	ΓAL	65-30	1569/24.1	233-567	.411	120-324	.370	77-95	.811	23	143	166	2.6	105-0	63	70	5	42	663	10.2

Statistic	Value	
Points	30	at Syracuse 02/28/23
Rebounds	9	at NC State 02/04/23
Assists	4	vs Syracuse 01/21/23
Steals	3	at North Carolina 12/10/22, at Notre Dame 01/10/23
Blocks	1	5 times
FG Made	10	at Syracuse 02/28/23
FG Attempts	24	vs Howard 11/09/23
3FG Made	7	at Syracuse 02/28/23
3FG Attempts	14	at Syracuse 02/28/23
FT Made	8	vs Howard 11/09/23
FT Attempts	13	vs Howard 11/09/23





Page 4/7 as of Nov 10, 2023

MURPHY, Carter

				Field G	oals	3-Poi	nt	F-Thr	ows		Rebo	ounds	3						Sco	ring
SEASON	TEAM	GP-GS	MIN/AVG	FG-FGA	FG%	3FG-3FGA	3FG%	FT-FTA	FT%	OFF	DEF	TOT	AVG	PF-FO	Α	то	BLK	STL	PTS	AVG
2019-20	USAFA	13-0	57/4.4	8-17	.471	8-16	.500	7-8	.875	0	8	8	0.6	3-0	5	1	0	4	31	2.4
2020-21	USAFA	8-5	172/21.5	10-28	.357	5-19	.263	8-8	1.000	2	14	16	2.0	21-1	9	10	2	6	33	4.1
2021-22	USAFA	18-1	225/12.5	24-58	.414	10-35	.286	2-3	.667	2	26	28	1.6	31-1	9	7	1	8	60	3.3
2022-23	USAFA	31-2	549/17.7	87-174	.500	16-57	.281	34-41	.829	8	46	54	1.7	54-0	34	37	6	21	224	7.2
2023-24	GaTech	1-0	3/3.0	0-0	.000	0-0	.000	0-0	.000	0	0	0	0.0	0-0	0	0	0	0	0	0.0
TOTAL FO	R GaTech	1-0	3/3.0	0-0	.000	0-0	.000	0-0	.000	0	0	0	0.0	0-0	0	0	0	0	0	0.0
тот	AL	71-8	1006/14.2	129-277	.466	39-127	.307	51-60	.850	12	94	106	1.5	109-2	57	55	9	39	348	4.9

Siligle Gaille High	1.5	
Statistic	Value	
Points	19	at UNLV 03/08/23
Rebounds	6	vs New Mexico 02/24/21
Assists	5	at UNLV 03/08/23
Steals	5	at UNLV 02/24/23
Blocks	2	vs ArkPine Bluff 11/30/22, at UNLV 02/24/23
FG Made	8	vs New Mexico 02/10/23
FG Attempts	12	vs New Mexico 02/10/23, at Utah St. 02/14/23, vs San Jose St. 03/04/23
3FG Made	4	vs JWU (Denver) 12/17/19
3FG Attempts	5	at Colorado St. 03/01/21, vs Fresno St. 02/22/22, at Bowling Green 11/07/22
FT Made	6	at UNLV 03/08/23
FT Attempts	6	vs Wyoming 01/17/23, at UNLV 03/08/23





REEVES, Kowacie

				Field G	oals	3-Point		F-Throws			Rebo	unds	3						Sco	ring
SEASON	TEAM	GP-GS	MIN/AVG	FG-FGA	FG%	3FG-3FGA	3FG%	FT-FTA	FT%	OFF	DEF	TOT	AVG	PF-FO	Α	то	BLK	STL	PTS	AVG
2021-22	UF	29-10	451/15.6	50-132	.379	32-96	.333	27-36	.750	14	28	42	1.4	25-0	11	18	4	14	159	5.5
2022-23	UF	31-7	599/19.3	93-247	.377	34-130	.262	44-62	.710	12	70	82	2.6	42-1	17	34	6	17	264	8.5
2023-24	GaTech	2-2	68/33.9	10-17	.588	4-9	.444	6-7	.857	4	6	10	5.0	1-0	5	3	2	4	30	15.0
TOTAL FO	R GaTech	2-2	68/33.9	10-17	.588	4-9	.444	6-7	.857	4	6	10	5.0	1-0	5	3	2	4	30	15.0
тот	AL	62-19	1118/18.0	153-396	.386	70-235	.298	77-105	.733	30	104	134	2.2	68-1	33	55	12	35	453	7.3

Single Game Highs

Single Game High	3	
Statistic	Value	
Points	21	vs Texas A&M 03/10/22
Rebounds	7	vs Howard 11/09/23
Assists	3	vs Florida A&M 11/30/22, vs Georgia 01/07/23, vs Ga. Southern 11/06/23
Steals	3	at Xavier 03/20/22, vs Ga. Southern 11/06/23
Blocks	2	vs South Carolina 01/25/23
FG Made	8	vs Florida A&M 11/30/22
FG Attempts	14	vs Florida A&M 11/30/22, at Auburn 12/28/22
3FG Made	4	vs Ohio 12/14/22
3FG Attempts	8	4 times
FT Made	6	vs Texas A&M 03/10/22
FT Attempts	8	vs Texas A&M 03/10/22

SACKO, Ibrahima

				Field G	ioals	3-Poir	nt	F-Thr	ows		Rebo	und	5						Scoi	ring
SEASON	TEAM	GP-GS	MIN/AVG	FG-FGA	FG%	3FG-3FGA	3FG%	FT-FTA	FT%	OFF	DEF	тот	AVG	PF-FO	Α	то	BLK	STL	PTS	AVG
2023-24	GaTech	2-0	25/12.7	0-3	.000	0-1	.000	1-2	.500	2	5	7	3.5	4-0	0	3	0	1	1	0.5
тот	AL	2-0	25/12.7	0-3	.000	0-1	.000	1-2	.500	2	5	7	3.5	4-0	0	3	0	1	1	0.5

Jingic dame riigiis	1	
Statistic	Value	
Points	1	vs Howard 11/09/23
Rebounds	4	vs Ga. Southern 11/06/23
Steals	1	vs Ga. Southern 11/06/23
FG Attempts	3	vs Ga. Southern 11/06/23
3FG Attempts	1	vs Ga. Southern 11/06/23
FT Made	1	vs Howard 11/09/23
FT Attempts	2	vs Howard 11/09/23





Page 6/7 **as of Nov 10, 2023**

STURDIVANT, Kyle

				Field G	oals	3-Poi	nt	F-Thro	ows		Rebo	unds							Sco	ring
SEASON	TEAM	GP-GS	MIN/AVG	FG-FGA	FG%	3FG-3FGA	3FG%	FT-FTA	FT%	OFF	DEF	TOT	AVG	PF-FO	Α	TO	BLK	STL	PTS	AVG
2019-20	USC	21-0	175/8.3	16-46	.348	3-14	.214	8-9	.889	4	20	24	1.1	10-0	25	22	1	5	43	2.0
2020-21	GaTech	26-0	308/11.8	32-74	.432	8-22	.364	18-23	.783	2	22	24	0.9	27-0	27	17	2	6	90	3.5
2021-22	GaTech	32-28	808/25.2	89-216	.412	26-78	.333	39-50	.780	7	74	81	2.5	55-2	73	38	2	30	243	7.6
2022-23	GaTech	33-21	788/23.9	103-262	.393	36-112	.321	41-59	.695	7	69	76	2.3	60-0	110	53	3	24	283	8.6
2023-24	GaTech	2-0	50/24.9	8-17	.471	2-4	.500	1-1	1.000	1	5	6	3.0	5-0	8	1	0	1	19	9.5
TOTAL FO	R GaTech	93-49	1953/21.0	232-569	.408	72-216	.333	99-133	.744	17	170	187	2.0	147-2	218	109	7	61	635	6.8
тот	AL	114-49	2128/18.7	248-615	.403	75-230	.326	107-142	.754	21	190	211	1.9	157-2	243	131	8	66	678	5.9

Siligle Gaille Highs	•	
Statistic	Value	
Points	20	at Syracuse 02/28/23
Rebounds	8	vs Alabama St. 12/17/22
Assists	10	vs Louisville 02/25/23
Steals	4	at Clemson 03/02/22
Blocks	1	8 times
FG Made	7	4 times
FG Attempts	16	at Louisville 02/01/23
3FG Made	3	vs Alabama St. 12/17/22, at NC State 02/04/23, vs Virginia Tech 02/15/23
3FG Attempts	9	at Louisville 02/01/23
FT Made	6	vs Clayton St. 11/07/22
FT Attempts	8	vs Clayton St. 11/07/22





Page 7/7 **as of Nov 10, 2023**

TERRY, Lance

				Field G	oals	3-Poi	nt	F-Thro	ws		Rebo	unds							Sco	ring
SEASON	TEAM	GP-GS	MIN/AVG	FG-FGA	FG%	3FG-3FGA	3FG%	FT-FTA	FT%	OFF	DEF	тот	AVG	PF-FO	Α	то	BLK	STL	PTS	AVG
2019-20	GW	15-0	161/10.7	18-49	.367	13-38	.342	4-7	.571	0	22	22	1.5	21-0	5	13	3	7	53	3.5
2020-21	GW	9-6	201/22.4	31-64	.484	18-41	.439	23-25	.920	3	15	18	2.0	22-0	5	8	1	5	103	11.4
2021-22	GW	31-31	972/31.4	158-344	.459	57-163	.350	69-85	.812	26	80	106	3.4	69-1	37	44	12	32	442	14.3
2022-23	GaTech	29-21	857/29.6	106-252	.421	47-121	.388	35-43	.814	15	67	82	2.8	59-2	36	27	6	18	294	10.1
TOTAL FO	R GaTech	29-21	857/29.6	106-252	.421	47-121	.388	35-43	.814	15	67	82	2.8	59-2	36	27	6	18	294	10.1
тот	AL	84-58	2191/26.1	313-709	.441	135-363	.372	131-160	.819	44	184	228	2.7	171-3	83	92	22	62	892	10.6

Siligle Gaille Highs		
Statistic	Value	
Points	26	at Hampton 12/30/20
Rebounds	7	4 times
Assists	4	at USC Upstate 02/26/22
Steals	3	at East Carolina 12/04/21, at Florida St. 01/07/23
Blocks	2	at UNLV 11/10/21, at N.C. Central 12/15/21, at Longwood 01/15/22
FG Made	8	7 times
FG Attempts	19	at Florida St. 12/21/20
3FG Made	7	at Syracuse 02/28/23
3FG Attempts	11	vs Louisville 02/25/23
FT Made	9	at Hampton 12/30/20
FT Attempts	9	at Hampton 12/30/20, at Campbell 02/09/22



2023-24 BOX SCORES

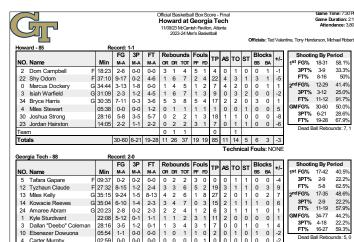
Ga. Southern at Georgia Tech 11/06/23 McCarrish Pavilion, Atlanta 2023-24 Meris Basketball Ga. Southern - 62 | Recomple | O | Per | Resource | O | Per | Resource | O | Per | Resource | Per NO. Name FG% 10-30 3PT% 4-12 FT% 7-9 33.3% 77.8% 48.1% 20.0% 75% 40.4% 27.3% 76.9% Cam Bryant
 Carlos Curry
 Avantae Parker
 Malik Tidwell
 Derrick Harris Jr.
 Jamar Franklin
 Tyren Moore FT% 7-9
nd FG% 13-27
3PT% 2-10
FT% 3-4
iMFG% 23-57
3PT% 6-22
FT% 10-13 12 Tyren Moore 14 Collin Kuhl 23 Nate Brafford 13 Eren Banks Team Totals

			recr	inicai r	ouis:	VIOU	ie i	5.4	49 E	ırya	III Z	1.	4.40	riai	IKIIII	2	1.19			
Geor	gia Tech - 84	R	ecord:	1-0																
			FG	3P	FT	Re	bου	Inds	Fo	uls	TD	40	τ0	СТ	Blo	cks	+/-	Shootii	ng By Po	eriod
NO.	. Name	Min	M-A	M-A	M-A	OR	DR	TOT	PF	FD	IP	AS	10	31	BS	BA	T/-	1st FG%	10-30	33.3%
5	Tafara Gapare F	15:55	1-6	0-1	0-0	1	0	1	2	0	2	0	1	1	3	1	-3	3PT%	4-15	26.7%
12	Tyzhaun Claude F	29:50	3-8	0-2	4-6	5	5	10	0	5	10	3	0	2	0	0	14	FT%	8-15	53.3%
13	Miles Kelly G	30:29	9-18	4-9	3-5	2	3	5	3	5	25	3	2	2	0	0	17	2nd FG%	17-30	56.7%
14	Kowacie Reeves G	32:42	4-7	3-5	4-4	1	2	3	1	3	15	3	2	3	1	0	14	3PT%		64.3%
24	Amaree Abram G	16:39	1-4	1-3	2-4	0	2	2	1	1	5	2	3	0	0	0	2	FT%	9-12	75%
1	Kyle Sturdivant	27:43	3-5	2-3	0-0	0	4	4	2	0	8	6	1	1	0	0	25	GMFG%	27-60	45.0%
10	Ebenezer Dowuona	08:22	1-2	0-0	0-1	3	1	4	3	1	2	0	0	0	0	0	1	3PT%		44.8%
3	Dallan "Deebo" Coleman	25:49	5-7	3-5	4-7	0	0	0	2	5	17	0	0	0	0	0	25	FT%	17-27	63.0%
23	Ibrahima Sacko	12:31	0-3	0-1	0-0	2	2	4	2	0	0	0	2	1	0	1	15	Dead E	all Rebo	unds: 5, 2
Tea	m					1	3	4			0		2							
Tota	als		27-60	13-29	17-27	15	22	37	16	20	84	17	13	10	4	2	22			

Technical Fouls: Kelly 1 st 5:49 Coleman 2 nd 1:
--

	GaSo	GaTech	ſ
Biggest lead	6 (1 st 15:09)	22 (2 nd 0:45)	ŀ
Best Scoring Run	7 (1 st 15:09)	7 (1 st 3:21)	Ī
Lead Changes		13	1
Times Tied		6	Ī
Time with Lead	11:31	24:29	Ī

oints from	GaSo	GaTech	Period by	Peri	od So	coring
ırnovers	11	19		1st	2nd	TOT
int	30	26				
cond Chance	13	14	GaSo	31	31	62
st Breaks	4	10	GaTech	22		84
ench	35	27	Garech	32	52	04



			FG	3P	FT	Re	boι	nds TOT	Fo	uls	τn		τ0	ет	Blo	cks	+/-
NO	. Name	Min	M-A	M-A	M-A	OR	DR	TOT	PF	FD	11	AS	10	31	BS	BA	-/-
5	Tafara Gapare F	09:37	0-2	0-2	0-0	0	2	2	3	0	0	0	1	1	0	0	-4
12	Tyzhaun Claude F	27:32	8-15	1-2	2-4	3	3	6	5	2	19	3	1	1	0	3	9
13	Miles Kelly G	35:15	9-24	1-5	8-13	4	2	6	1	8	27	2	0	1	0	2	7
14	Kowacie Reeves G	35:04	6-10	1-4	2-3	3	4	7	0	3	15	2	1	1	1	0	6
24	Amaree Abram G	20:23	2-8	0-2	2-3	2	2	4	1	2	6	3	1	1	1	0	1
1	Kyle Sturdivant	22:08	5-12	0-1	1-1	1	1	2	3	1	11	2	0	0	0	0	1
3	Dallan "Deebo" Coleman	28:16	3-5	1-2	0-1	1	3	4	3	1	7	0	0	1	0	1	4
10	Ebenezer Dowuona	05:54	1-1	0-0	0-0	1	0	1	1	0	2	0	1	0	1	0	-2
4	Carter Murphy	02:59	0-0	0-0	0-0	0	0	0	0	1	0	0	0	0	0	0	-2
23	Ibrahima Sacko	12:52	0-0	0-0	1-2	0	3	3	2	1	1	0	1	0	0	0	-5
Tea	m					7	1	8			0		1				
Tot	als		34-77	4-18	16-27	22	21	43	19	19	88	12	7	6	3	6	3
						•						Te	chni	cal	Foul	s: NO	ONE

om		Ha	war	4 6	TA	h	D	5 - A	n		d Cassina
					Te	chni	ical	Foul	s: N	ONE	
21	43	19	19	88	12	7	6	3	6	3	
1	8			0		1					
3	3	2	1	1	0	1	0	0	0	-5	
0	0	0	1	0	0	0	0	0	0	-2	Dead Ball Reboun
0	1	1	0	2	0	1	0	1	0	-2	Dead Ball Reboun
J	4	J		-	U	U		U			FT% 16-27

	Howard	GaTech
Biggest lead	14 (2 nd 16:55)	6 (2 nd 0:08)
Best Scoring Run	11 (2 nd 17:55)	11 (2 nd 13:13)
Lead Changes		3
Times Tied		5
Time with Lead	30:31	07:42

s from	Howard	GaTech	Period by	Peri	od So	coring
overs	6	17		1st	2nd	TOT
	46	50				
nd Chance	11	16	Howard	4/	38	85
Breaks	12	13	GaTech	44	47	88
h	26	21	Garecii	41	41	00

MISCELLANEOUS

St	arting Line	ups							
Date	Opponent	Result	F	F	G	G	С	Lineup#	Record
N6	GEORGIA SOUTHERN	W, 84-62	Reeves	Gapare	Kelly	Abram	Claude	1	1-0
N9	HOWARD	W, 88-85	Reeves	Gapare	Kelly	Abram	Claude	1	2-0
N14	UMASS LOWELL								
N22	at Cincinnati								
N28	MISSISSIPPI STATE								
D2	DUKE								
D5	at Georgia								
D9	ALABAMA A&M								
D16	vs. Penn State								
D21	vs. Massachusetts								
D22	vs. Portland or Hawai'i								
D24	Diamond Head Classic								
J3	at Florida State								
J6	BOSTON COLLEGE								
J9	NOTRE DAME								
J13	at Duke								
J16	at Clemson								
J20	VIRGINIA								
J23	PITTSBURGH								
J27	at Virginia Tech								
J30	NORTH CAROLINA								
F3	at NC State								
F6	WAKE FOREST								
F10	at Louisville								
F14	at Notre Dame								
F17	SYRACUSE								
F21	CLEMSON								
F24	at Miami								
M2	FLORIDA STATE								
M5	at Wake Forest								
M9	at Virginia								
M12	ACC Tournament								

Sp	ecialty Stat	s (GT/	Opp)			
Date	Opponent	Paint	OffT0	2ndCh	FBreak	Bench
N6	GEORGIA SOUTHERN	26/30	19/11	14/13	10/4	27/35
N9	HOWARD	50/46	17/6	16/11	13/12	21/26
N14	UMASS LOWELL					
N22	at Cincinnati					
N28	MISSISSIPPI STATE					
D2	DUKE					
D5	at Georgia					
D9	ALABAMA A&M					
D16	vs. Penn State					
D21	vs. Massachusetts					
D22	vs. Portland or Hawai'i					
D24	Diamond Head Classic					
<u>J3</u>	at Florida State					
<u>J6</u>	BOSTON COLLEGE					
<u>J9</u>	NOTRE DAME					
J13	at Duke					
J16	at Clemson					
J20	VIRGINIA					
J23	PITTSBURGH					
J27	at Virginia Tech					
J30	NORTH CAROLINA					
F3	at NC State					
F6	WAKE FOREST					
F10	at Louisville					
F14	at Notre Dame					
F17	SYRACUSE					
F21	CLEMSON					
F24	at Miami					
M2	FLORIDA STATE					
M5	at Wake Forest					
M9	at Virginia					
M12	ACC Tournament					

		Uniform		Large	Large		Lead	GT	Opp	Game		
)ate	Opponent	Color	Tip	Lead	Deficit	Ties	Changes	Led	Led	Tied	1st GT Subs	On the Floor at the End
16	GEORGIA SOUTHERN	White	GT	22	6	6	13	24:29	11:31	4:00	Sturdivant, Dowuona 16:05-1H	Sturdivant, Coleman, Kelly, Reeves, Sacko
19	HOWARD	White	GT	6	14	5	8	7:42	30:31	1:47		Sturdivant, Coleman, Kelly, Reeves, Sacko
	UMASS LOWELL	***************************************	<u> </u>						00101		Stardivarity Colornary Bordona 1 Tre 1 Tr	etarantani, ediemanj ridinji nedvodj etario
122	at Cincinnati											
128	MISSISSIPPI STATE											
)2	DUKE											
)5	at Georgia											
9	ALABAMA A&M											
	vs. Penn State											
)21	vs. Massachusetts											
D22	vs. Portland or Hawai'i											
D24	Diamond Head Classic											
J3	at Florida State											
J6	BOSTON COLLEGE											
J9	NOTRE DAME											
J13	at Duke											
J16	at Clemson											
J20	VIRGINIA											
J23	PITTSBURGH											
J27	at Virginia Tech											
J30	NORTH CAROLINA											
F3	at NC State											
-6	WAKE FOREST										·	
F10	at Louisville											
F14	at Notre Dame											
F17	SYRACUSE											
F21	CLEMSON											
-24	at Miami											
M2	FLORIDA STATE											
M5	at Wake Forest											
M9	at Virginia											
	ACC Tournament											
alterr	ate gold or white uniform											

ROSTER AT-A-GLANCE

NUMERICAL

No.	Name	Pos.	Ht.	Wt.	CI.	Exp.	Hometown	High School/College
0	Lance Terry	G	6-3	198	Sr.*	1VL	College Park, Ga.	The Heritage School (Ga.) / Gardner-Webb
1	Kyle Sturdivant	G	6-3	195	Sr.*	3VL	Norcross, Ga.	Norcross HS / Southern California
2	Naithan George	G	6-3	180	Fr.	HS	Toronto, Ontario	Dream City Christian School (Glendale, Ariz.)
3	Dallan "Deebo" Coleman	G	6-6	210	Jr.	2VL	Memphis, Tenn.	West Nassau HS (Callahan, Fla.)
4	Carter Murphy	G	6-4	205	Sr.#	TR	Phoenix, Ariz.	Arcadia HS / Air Force Academy
5	Tafara Gapare	F	6-9	206	So.	TR	Wellington, New Zealand	South Kent School (Conn.) / Massachusetts
10	Ebenezer Dowuona	С	6-11	230	Sr.	TR	Accra, Ghana	The Heritage School (Ga.) / NC State
11	Baye Ndongo	F	6-9	214	Fr.	HS	Mboro, Senegal	Putnam (Conn.) Science Academy
12	Tyzhaun Claude	F	6-7	226	Sr.#	TR	Goldsboro, N.C.	Moravian Prep / Morehead State / Western Carolina
13	Miles Kelly	G	6-6	180	Jr.	2VL	Stone Mountain, Ga.	Parkview HS / Hargrave Military Academy (Va.)
14	Kowacie Reeves	G	6-7	202	Jr.	TR	Macon, Ga.	Westside HS / Florida
23	Ibrahima Sacko	G/F	6-6	225	Fr.	HS	Conakry, Guinea	J. Addison School (Markham, Ontario)
24	Amaree Abram	G	6-4	195	So.	TR	Port Arthur, Texas	Southern California Academy / Mississippi
30	Ibrahim Souare	F	6-9	214	Fr.	HS	Conakry, Guinea	Dream City Christian School (Glendale, Ariz.)
33	Marcos San Miguel	G	6-4	190	Fr.	HS	Atlanta, Ga.	Campbell HS
35	Emmer Nichols	F	6-6	215	r-Fr.	RS	Woodside, Calif.	Sacred Heart Preparatory School

ALPHABETICAL

No.	Name	Pos.	Ht.	Wt.	CI.	Ехр.	Hometown	High School/College
24	Amaree Abram	G	6-4	195	So.	TR	Port Arthur, Texas	Southern California Academy / Mississippi
12	Tyzhaun Claude	F	6-7	226	Sr.#	TR	Goldsboro, N.C.	Moravian Prep / Morehead State / Western Carolina
3	Dallan "Deebo" Coleman	G	6-6	210	Jr.	2VL	Memphis, Tenn.	West Nassau HS (Callahan, Fla.)
10	Ebenezer Dowuona	С	6-11	230	Sr.	TR	Accra, Ghana	The Heritage School (Ga.) / NC State
5	Tafara Gapare	F	6-9	206	So.	TR	Wellington, New Zealand	South Kent School (Conn.) / Massachusetts
2	Naithan George	G	6-3	180	Fr.	HS	Toronto, Ontario	Dream City Christian School (Glendale, Ariz.)
13	Miles Kelly	G	6-6	180	Jr.	2VL	Stone Mountain, Ga.	Parkview HS / Hargrave Military Academy (Va.)
4	Carter Murphy	G	6-4	205	Sr.#	TR	Phoenix, Ariz.	Arcadia HS / Air Force Academy
11	Baye Ndongo	F	6-9	214	Fr.	HS	Mboro, Senegal	Putnam (Conn.) Science Academy
35	Emmer Nichols	F	6-6	215	r-Fr.	RS	Woodside, Calif.	Sacred Heart Preparatory School
14	Kowacie Reeves	G	6-7	202	Jr.	TR	Macon, Ga.	Westside HS / Florida
23	Ibrahima Sacko	G/F	6-6	225	Fr.	HS	Conakry, Guinea	J. Addison School (Markham, Ontario)
33	Marcos San Miguel	G	6-4	190	Fr.	HS	Atlanta, Ga.	Campbell HS
30	Ibrahim Souare	F	6-9	214	Fr.	HS	Conakry, Guinea	Dream City Christian School (Glendale, Ariz.)
1	Kyle Sturdivant	G	6-3	195	Sr.*	3VL	Norcross, Ga.	Norcross HS / Southern California
0	Lance Terry	G	6-3	198	Sr.*	1VL	College Park, Ga.	The Heritage School (Ga.) / Gardner-Webb

^{*5}th-year senior; #graduate transfer

Head Coach: Damon Stoudamire (Arizona, 1995), 1st season
Associate Head Coach: Karl Hobbs (Connecticut, 1984), 1st season
Assistant Coach: Terry Parker, Jr. (Louisiana Tech, 2006), 1st season
Assistant Coach: Pershin Williams (North Florida, 2005), 1st season
Assistant Coach: Nate Babcock (Wisconsin-Eau Claire, 2009), 1st season
Assistant Coach: Bonzi Wells (Ball State, 1998), 1st season
Director of Player Personnel: Matt Holt (Northeastern, 2011), 1st season
Director of Scouting: Hayden Sheridan (Arizona, 2016), 6th season
Associate Director of Player Personnel: B.J. Elder (Georgia Tech, 2014), 5th season
Director of Operations: Tyler Benson (St. Bonaventure, 2009), 8th season
Assistant Director of Operations: Taylor Ann Hendricks (Iowa State, 2020), 2nd season
Associate Director of Sports Medicine/Men's Baskethall: Bichard Stewart (Salisbury 2005), 17th season

Director of Strength and Conditioning/Men's Basketball: Justin Landry (Cal State East Bay, 2012), 1st season

Recruiting and Operations Coordinator: Jake Alburtus (Western Michigan, 2020), 1st season

BY CLASS

Seniors: Tyzhaun Claude, Ebenezer Dowuona, Carter Murphy, Kyle Sturdivant, Lance Terry Juniors: Dallan "Deebo" Coleman, Miles Kelly, Kowacie Reeves

Sophomores: Amaree Abram, Tafara Gapare
Freshman: Naithan George, Baye Ndongo, Emmer
Nichols, Ibrahima Sacko, Marcos San Miguel,
Ibrahim Souare

BY STATE/COUNTRY

Arizona: Carter Murphy
California: Emmer Nichols
Canada: Naithan George
Georgia: Miles Kelly, Kowacie Reeves, Marcos San Miguel, Kyle Sturdivant, Lance Terry
Ghana: Ebenezer Dowuona
Guinea: Ibrahima Sacko, Ibrahim Souare
New Zealand: Tafara Gapare
North Carolina: Tyzhaun Claude
Senegal: Baye Ndongo
Tennessee: Dallan "Deebo" Coleman
Texas: Amaree Abram

BY MAJOR

Business Administration: Amaree Abram, Dallan
"Deebo" Coleman, Tafara Gapare, Miles Kelly,
Ibrahima Sacko, Ibrahim Souare, Kyle Sturdivant
Computer Science: Marcos San Miguel
Economics/International Affairs: Emmer Nichols
History, Technology & Society: Tyzhaun Claude,
Ebenezer Dowuona, Kowacie Reeves, Lance
Terry

Literature, Media & Communication: Baye Ndongo

Operations Research (MS): Carter Murphy

BY HEIGHT

6-3 Naithan George, Kyle Sturdivant, Lance Terry
6-4 Amaree Abram, Carter Murphy,
Marcos San Miguel
6-6 Dallan "Deebo" Coleman, Miles Kelly,
Emmer Nichols, Ibrahima Sacko
6-7 Tyzhaun Claude, Kowacie Reeves
6-9 Tafara Gapare, Baye Ndongo, Ibrahima Souare
6-11 Ebenezer Dowuona


PRONUNCIATION GUIDE

McCamish Pavilion	Mc-CAM-ish
Amaree Abram	uh-MAR-ee
Tyzhaun Claude	ty-ZHON
Dallan "Deebo" Colemar	n DELL-un, DEE-bo
Ebenezer Dowuona	duh-WANNA
Tafara Gapare	tuh-FAR-uh guh-PAR-ee
Baye Ndongo	BYE nDON-go
Kowacie Reeves	ko-WAY-see
Ibrahima Sacko	EE-bruh-HEE-muh SOCK-oh
Ibraham Souare	EE-bruh-HEEM SWAR-ay
	(rhymes with soiree)
Kyle Sturdivant	STIR-de-vunt

RANIO/TW



Alfram



ad Sr.



n "Deebo" an









Miles Kelly G • 6-6 • Jr.



Carter Murphy G • 6-4 • Grad Sr.



Baye Ndongo F • 6-9 • Fr.



Emmer Nichols F • 6-6 • r-Fr.



Kowacie Reeves G • 6-7 • Jr.



Ibrahima Sacko F • 6-6 • Fr.






Marcos San Miguel G • 6-4 • Fr.



Ibrahim Souare F • 6-9 • Jr.



Kyle **Sturdivant** G • 6-3 • 5th-yr. Sr.



Lance Terry G • 6-2 • 5th-yr. Sr.







Damon Stoudamire Head Coach



Karl Hobbs Associate Head Coach



Terry Parker, Jr. Assistant Coach



Pershin Williams Assistant Coach



Nate Babcock Assistant Coach



Bonzi Wells Assistant Coach

RADIO/TV CHEAT SHEET



LANCE TERRY

Guard • 6-3	Guard • 6-3 • 198 • Senior • College Park, Ga.											
Year	GP/GS	PPG	RPG	APG	FG%	3FG%	FT%					
2023-24	-	-	-	-	-	-	-					
Season High:	S	Pts: -	Reb:	-	Ast: -		Min: -					
Career Highs	;	Pts: -	Reb:	-	Ast: -		Min: -					





Guard • 6-3	Guard • 6-3 • 195 • Senior • Norcross, Ga.											
Year	GP/GS	PPG	RPG	APG	FG%	3FG%	FT%					
2022-23	2/0	9.5	3.0	4.0	.471	.500	1.000					
Season High:	s P	ts: 11	Reb:	4	Ast: 6	Min:	27:43					
Career Highs	P	ts: 20	Reb:	8 A	Ast: 10	Min:	39:10					





Guard • 6-3 • 180 • Freshman • Toronto, Ontario											
GP/GS	PPG	RPG	APG	,		FT%					
-	-	-	-	-	-	-					
jhs	Pts: -	Reb:	-	Ast: -		Min: -					
hs	Pts: -	Reb:	-	Ast: -		Min: -					
	GP/GS hs	GP/GS PPG hs Pts: -	GP/GS PPG RPG	GP/GS PPG RPG APG	GP/GS PPG RPG APG FG%	GP/GS PPG RPG APG FG% 3FG%					





DALL	.AN	"DEE	B0" (OLI	EMAN
	_				

Year	GP/GS	PPG	RPG	APG	FG%	3FG%	FT%
2023-24	2/0	12.0	2.0	0.0	.667	.571	.500
Season Highs	P	ts: 17	Reb:	4	Ast: 0	Min:	28:16
Career Highs	P	ts: 21	Reb:	9	Ast: 8	Min:	40:00





TAFARA GAPARE

D-9 • 2Ut	• Sop	nomore	• Wel	lington,	New Ze	aland
GP/GS	PPG	RPG	BPG	FG%	3FG%	FT%
2/2	1.0	1.5	0.0	.125	.000	.000
S	Pts: -	Reb:	-	Blk: -	Min:	15:55
P	ts : 15	Reb:	7	Blk: 5	N	lin: 24
	GP/GS 2/2 s	GP/GS PPG 2/2 1.0 s Pts: -	GP/GS PPG RPG 2/2 1.0 1.5 s Pts: - Reb:	GP/GS PPG RPG BPG 2/2 1.0 1.5 0.0 s Pts: - Reb: -	GP/GS PPG RPG BPG FG% 2/2 1.0 1.5 0.0 .125 s Pts: - Reb: - Blk: -	2/2 1.0 1.5 0.0 .125 .000 s Pts: - Reb: - Blk: - Min:





Center • 6-11 • 230 • Senior • Accra, Ghana									
GP/GS	PPG	RPG	BPG	FG%	3FG%	FT%			
2/0	2.0	2.5	0.5	.667	.000	.000			
S	Pts: 2	Reb:	4	Blk: 1	Min	: 8:22			
6 P	ts: 11	Reb:	9	Blk: 8	M	in: 46			
	GP/GS 2/0 s	GP/GS PPG 2/0 2.0 s Pts: 2	GP/GS PPG RPG 2/0 2.0 2.5 s Pts: 2 Reb:	GP/GS PPG RPG BPG 2/0 2.0 2.5 0.5 s Pts: 2 Reb: 4	GP/GS PPG RPG BPG FG% 2/0 2.0 2.5 0.5 .667 s Pts: 2 Reb: 4 Blk: 1	GP/GS PPG RPG BPG FG% 3FG% 2/0 2.0 2.5 0.5 .667 .000 s Pts: 2 Reb: 4 Blk: 1 Min			







Forward • 6-9 • 214 • Freshman • Mboro, Senegal										
Year	GP/GS	PPG	RPG	BPG	FG%	3FG%	FT%			
2023-24	-	-	-	-	-	-	-			
Season High	IS	Pts: -	Reb:	-	Blk: -		Min: -			
Career High:	S	Pts: -	Reb:	-	Blk: -		Min: -			







rorwaru • 0-7 • 220 • Semor • Goldsboro, N.C.										
Year	GP/GS	PPG	RPG	APG	FG%	3FG%	FT%			
2023-24	2/2	14.5	8.0	3.0	.478	.250	.600			
Season Highs	s P	ts: 19	Reb:	10	Blk: 3	Min:	29:50			
Career Highs	P	ts: 24	Reb:	17	Blk: 3	N	lin: 36			





MILES KELLY

Guard • 6-6 • 180 • Junior • Stone Mountain, Ga.										
Year	GP/GS	PPG	RPG	APG	FG%	3FG%	FT%			
2023-24	2/2	26.0	5.5	2.5	.429	.357	.611			
Season Highs	s F	ts: 27	Reb:	6	Ast: 3	Min:	35:15			
Career Highs	F	ts : 30	Reb:	7	Ast: 4	Min:	40:00			

Reb:

Reh:

PPG RPG APG FG% 3FG%

PPG RPG APG FG% 3FG%

∆st· 3

Ast: 3

Min: 35:04

Min-

Min:

Min: 38







IBRAHIMA SACKO

Season Highs

Career Highs

KOWACIE REEVES

Forward • 6-7 • 202 • Junior • Macon, Ga

Pts: 15

GP/GS

Forward • 6-6 • 225 • Freshman • Conakry, Guinea										
Year	GP/GS	PPG	RPG	APG	FG%	3FG%	FT%			
2023-24	2/0	0.5	3.5	0.0	.000	.000	.500			
Season Highs	;	Pts: 1	Reb:	4	Ast: 0	Min:	12:52			
Career Highs		Pts: 1	Reb:	4	Ast: 0	Min:	12:52			

Guard • 6-4 • 195 • Sophomore • Port Arthur, Texas





IBRAHIM SOUARE

AMAREE ABRAM

GP/GS

Forward • 6-9 • 214 • Freshman • Conakry, Guinea											
Year	GP/GS	PPG	RPG	BPG	FG%	3FG%	FT%				
2023-24	-	-	-	-	-	-					
Season Hi	ighs	Pts: -	Reb:	-	Blk: -		Min:				
Career Hig	ghs	Pts: -	Reb:	-	Blk: -		Min:				

Reb:

Reb: 5

- · Has not played this season due to right calf injury
- Over the last 11 games of 2022-23 13.3 ppg, 43.4% FG, 43.3% 3pt FG, 77.8% FT
- Finished as Tech's top 3pt FG pct. at 38.8% in all games, 42.1% in ACC games
- Tech's No. 2 scorer in ACC games 11.4 ppg, 42.1% FG, 74.2% FT; season-high 24 pts vs. Miami, Syracuse

- Averaging 24.9 minutes and 9.5 ppg off the bench this season, 8/1 assist/turnover ratio
- 111/53 assist-to-turnover ratio in 2022-23 (2.09/1)
- Fourteen double-figure games in 2022-23, 10 in ACC games, career-high 20 points vs. Syracuse on Feb. 28
- In ACC games 9.0 ppg, 3.3 apg, 39.3% FG, 30.3% 3pt FG

Notes

- Point guard who attended Dream City Christian School (Arizona) in 2022-23
- · Averaged 15 points, eight assists and five rebounds per game in 2022-23 at Dream City
- Named all-breakout player at Peach Jam, 10 ppg, 4.8 rpg, 3.7 apg, 27.2 mpg for Arizona Unity in 6 games
- · Goes by "Nait"

- Tech's top shooter through 2 games 66.7% FG, 57.1% 3pt FG
- Has hit a 3pt FG in 17 consecutive games (Jan. 17, 2023, 0-for-5 vs. NC State)
- No turnovers in 54 minutes this season
- In ACC games last season 9.3 ppg, 7.3 rpg, 61.1% FG, team-high 26 blocks and 28 steals

- · Long perimeter player who averaged 12.1 mpg as a freshman at UMass
- Led Minutemen in blocked shots (20) and went to the free throw line 40 times
- Attended South Kent School in Connecticut as a HS senior
- · Name pronounced "tuh-FAR-uh guh-PAR-ee"

Notes

- Former 4-star HS prospect who attended The Heritage School in Georgia, transfer from NC State
- Best season with Wolfpack was 2021-22, when he started 27 games, averaged 4.1 ppg, 4.1 rpg, 1.7 blocks
- Blocked 54 shots that seasob, 11th most in program history
- Surname pronounced "duh-WANNA"

Notes

- Rated a four-star prospect by On3, three-star by Rivals and 247Sports
- · Has not yet played this seaso due to right hand injury
- Attended Putnam (Conn.) Science Academy in 2022-23, leading team to national prep school championship
- Last name pronounced "nDON-go" (pronounce the N with no vowel after)

Notes

- Double-double (10 pts/10 reb) vs. Georgia Southern, 19 pts (8-15 FG) vs. Howard
- Transfer from Western Carolina who also played two seasons at Morehead State (DNP due to injury in 2020-21)
- Second on the WCU roster with 15.4 points per game and led SoCon with 8.6 rebounds per game in 2022-23
- Made third-team all-Southern Conference and the Socon all-tournament team

Notes

- Double digits in 10 straight games dating back to last season, averaged 21.0 ppg across those 10
- Career 37.7% shooter from three-point range, 81.1% from foul line
- Tech's scoring leader in 2022-23 (team-high 14.8 ppg in ACC games, 38.4% 3pt FG, 95.3% FT)
- Set a Tech season record for free throw percentage at 89.83% (previous: Anthony Morrow 88.73% in 2005-06)

- · Scored 15 points in each game this season, moe than 32 minutes in each game
- Former 4- and 5-star-rated recruit from Georgia who played two seasons at Florida before transferring to Tech
- Averaged 7.1 points and 2.1 rebounds in 60 appearances with 17 starts as a Gator (17.5 mpg over 2 seasons)
- First name pronounced "ko-WAY-see"

- . Only freshman to see action so far this seasob
- Rated a top-3 player our of Canada by recruiting analyst Josh Millican
- Earned OSBA first-team all-star and defensive player of the year honors at J. Addison School in 2022-23
- Name pronounced "ee-bruh-HEE-muh SOCK-oh"

- Former four-star guard prospect out of Texas who transferred from Ole Miss following his freshman season
- Saw action in all 33 games for Ole Miss during his first year, starting in 22 games
- Fourth on the team in scoring and second in assists, second on the team with 39 three pointers made
- · First name pronounced "uh-MAR-ee"

Notes

- Power forward prospect who attended Dream City Christian School (Arizona) in 2022-23
- Played for Arizona Unity at the Peach Jam, averaging 7.7 points and 5.8 rebounds over six games (21.8 mpg)
- 11.7 points, 7.7 rebounds and 1.7 assists for Guinea in the 2022 FIBA U18 African Championship
- Surname pronounced "SWAR-ay" (rhymes with soiree)



